Profile/Photo Observation Report

Customer:

Comment:



Date: 04/12/2018 Weather: **PACP 6.0** Coding: Pipe Length (ft): 316.6 Owner: NA Pre Clean: **Not Known**

P.O.#: Jen Costello PSR: P-1006-007-006 Surveyor:

01/01/1900

Shape:

E 9TH PL Flow Control: **Not Controlled** Street:

Clean Date:

City: Hobart, IN Year Renewed: Yard Tape/Media #: Location:

Purpose: **Maintenance Related** Dia/Height: 8" **PVC** Use: Sanitary Material:

NΑ Lining: **Cured in Place** Drain Area:

NA Category: flow incorrect.

Location Details: Direction of Survey: **Downstream**

US MH: M-1006-006 M-1006-007 Total Length Surveyed (ft): DS MH: 313.5

0.00 0000 0.00 O&M Index: O&M Quick: O&M Rating: 2.00 2200 4.00 Structural Quick: Structural Rating: Structural Index: 2.00 2200 4.00 Overall Rating: Overall Index: Overall Quick:


70-1006-006 .0 AMH Manhole 10 .0 MWL Water Level 21 48.1 TF Tap Factory 129 98.9 JOL Joint Offset Large 243 101.8 JOL Joint Offset Large 260 139.4 TFA Tap Factory Active 347 257.7 TFA Tap Factory Active 596 266.4 TFA Tap Factory Active 625 306.7 TFA Tap Factory Active 718 309.6 TFA Tap Factory Active 736 313.5 AMH Manhole 756	NA NA NA S 2 S 2 NA NA	21 129			
.0 AMH Manhole 10 .0 MWL Water Level 21 48.1 TF Tap Factory 129 98.9 JOL Joint Offset Large 243 101.8 JOL Joint Offset Large 260 139.4 TFA Tap Factory Active 347 257.7 TFA Tap Factory Active 596 266.4 TFA Tap Factory Active 625 306.7 TFA Tap Factory Active 718 309.6 TFA Tap Factory Active 736	NA NA S 2 S 2 NA NA	21 129			
48.1 TF Tap Factory 129 98.9 JOL Joint Offset Large 243 101.8 JOL Joint Offset Large 260 139.4 TFA Tap Factory Active 347 257.7 TFA Tap Factory Active 596 266.4 TFA Tap Factory Active 625 306.7 TFA Tap Factory Active 718 309.6 TFA Tap Factory Active 736	NA S 2 S 2 NA NA	129	Water Level		11
98.9 JOL Joint Offset Large 243 101.8 JOL Joint Offset Large 260 139.4 TFA Tap Factory Active 347 257.7 TFA Tap Factory Active 596 266.4 TFA Tap Factory Active 625 306.7 TFA Tap Factory Active 718 309.6 TFA Tap Factory Active 736	S 2 S 2 NA NA			MWL	0.
101.8	S 2 NA NA		Tap Factory	TF	48.1
139.4	NA NA	243	Joint Offset Large	JOL	98.9
257.7	NA	260	Joint Offset Large	JOL	101.8
266.4		347	Tap Factory Active	TFA	//139.4
306.7	NA	596	Tap Factory Active	TFA	257.7
309.6 TFA Tap Factory Active 736		625	Tap Factory Active	TFA	266.4
1 / L	NA	718	Tap Factory Active	TFA	306.7
313.5 AMH Manhole 756	NA	736	Tap Factory Active	TFA	309.6
	NA	756	Manhole	AMH	313.5

Code:



Description:	Manhole
Distance (ft):	.0
Structural Grade:	0
O&M Grade:	0
Clock Start/From:	
Clock To:	
1st Value:	
2nd Value:	
Value Percent:	
Continuous Index:	
Within 8" of Joint:	NO
Remarks:	M-1006-006

AMH



Code: MWL

Description: **Water Level**

Distance (ft): Structural Grade: O&M Grade: Clock Start/From:

Clock To: 1st Value: 2nd Value:

Value Percent:

Continuous Index:

Within 8" of Joint:

5.000

NO

.0

0

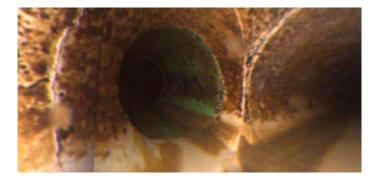
0

Remarks:

Code:

TF

Description: **Tap Factory**




Distance (ft): 48.1 Structural Grade: 0 O&M Grade: 0 Clock Start/From: 9

Clock To:

Remarks:

1st Value: 4.000

2nd Value: Value Percent: Continuous Index: Within 8" of Joint:



Code: JOL

Description: Joint Offset Large

Distance (ft): 98.9
Structural Grade: 2
O&M Grade: 0


Clock Start/From:

Clock To: 1st Value: 2nd Value: Value Percent: Continuous Index:

Within 8" of Joint:

Remarks:

NO



Code: JOL

Description: Joint Offset Large

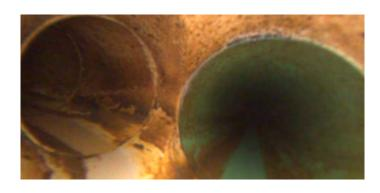
Distance (ft): 101.8
Structural Grade: 2
O&M Grade: 0

Clock Start/From:

Clock To:
1st Value:
2nd Value:
Value Percent:
Continuous Index:

Within 8" of Joint: NO

Remarks:



Code: TFA

Description: Tap Factory Active


Distance (ft): 139.4
Structural Grade: 0
O&M Grade: 0
Clock Start/From: 9

Clock To:

1st Value: **4.000**

2nd Value: Value Percent: Continuous Index: Within 8" of Joint:

Remarks:



Code: TFA

Description: Tap Factory Active

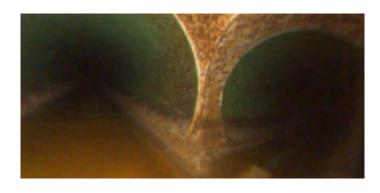
Distance (ft): 257.7
Structural Grade: 0
O&M Grade: 0
Clock Start/From: 9

Clock To:

1st Value: **4.000**

2nd Value: Value Percent: Continuous Index: Within 8" of Joint:

Remarks:



Code: TFA

Description: Tap Factory Active

Distance (ft): 266.4
Structural Grade: 0
O&M Grade: 0
Clock Start/From: 3

Clock To:

1st Value: **4.000**

2nd Value: Value Percent: Continuous Index: Within 8" of Joint:

Remarks:

Code: TFA

Description: Tap Factory Active



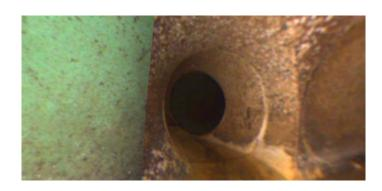
Distance (ft): 306.7
Structural Grade: 0
O&M Grade: 0
Clock Start/From: 3

Clock To:

1st Value: **4.000**

2nd Value: Value Percent: Continuous Index: Within 8" of Joint:

Remarks:



Code: TFA

Description: Tap Factory Active

AMH

313.5

0

0

NO

Manhole

Distance (ft): 309.6
Structural Grade: 0
O&M Grade: 0
Clock Start/From: 9

Clock To:

1st Value: **4.000**

2nd Value: Value Percent: Continuous Index: Within 8" of Joint:

Remarks:

Code:



Clock Start/From: Clock To: 1st Value: 2nd Value: Value Percent:

Continuous Index: Within 8" of Joint:

Remarks: M-1006-007

Within Remar