## **Profile/Photo Observation Report**



Date: 04/16/2018 Weather: **PACP 6.0** Coding: Pipe Length (ft): 298.3 Owner: NA Pre Clean: **Not Known** P.O.#: PSR: P-404-017-016 Surveyor: Selasie Honu

Customer: Clean Date: 01/01/1900 Shape: C

Street: N WABASH ST Flow Control: Not Controlled

City: Hobart, IN Year Renewed: Location: Light Highway Tape/Media #:

Purpose: Not Known Dia/Height: 10"
Use: Sanitary Material: VCP

Drain Area: NA Lining:

Category: NA
Comment:

Location Details: Direction of Survey: **Downstream** 

US MH: M-404-016 DS MH: M-404-017 Total Length Surveyed (ft): 280.4

3.00 5122 9.00 O&M Rating: O&M Index: O&M Quick: 0.00 0000 0.00 Structural Quick: Structural Rating: Structural Index: 3.00 5122 9.00 Overall Quick: Overall Rating: Overall Index:

Code	Observation	Video (sec)	Grade
AMH	Manhole	10	NA
MWL	Water Level	21	NA
TFA	Tap Factory Active	75	NA
TFA	Tap Factory Active	102	NA
TF	Tap Factory	171	NA
TFA	Tap Factory Active	285	NA
TFD	Tap Factory Defective	315	M 2
DAE	Deposits Attached Encrustation	326	M 2
OBZ	Obstacle Other	374	M 5
MGO	General Observation	385	NA
TFA	Tap Factory Active	454	NA
TF	Tap Factory	480	NA
TF	Tap Factory	603	NA
TFA	Tap Factory Active	630	NA
TF	Tap Factory	689	NA
TFC	Tap Factory Capped	716	NA
AMH	Manhole	767	NA
	AMH MWL TFA TFA TFA TFD DAE OBZ MGO TFA TF TF TF TFA TF	AMH Manhole  MWL Water Level  TFA Tap Factory Active  TFA Tap Factory Active  TF Tap Factory  TFA Tap Factory Active  TFD Tap Factory Defective  DAE Deposits Attached Encrustation  OBZ Obstacle Other  MGO General Observation  TFA Tap Factory Active  TF Tap Factory  TF Tap Factory  TF Tap Factory  TF Tap Factory  TFA Tap Factory	AMH Manhole 10  MWL Water Level 21  TFA Tap Factory Active 75  TFA Tap Factory Active 102  TF Tap Factory Active 285  TFD Tap Factory Defective 315  DAE Deposits Attached Encrustation 326  OBZ Obstacle Other 374  MGO General Observation 385  TFA Tap Factory Active 454  TF Tap Factory Tap Factory Active 454  TF Tap Factory Active 454  TF Tap Factory 603  TFA Tap Factory Active 630  TFA Tap Factory Active 630  TFA Tap Factory Capped 716

Code:

Description:



.0
0
0
NO
M-404-016

AMH

Manhole



Code: MWL

Description: Water Level

Distance (ft): .0
Structural Grade: 0
O&M Grade: 0

Clock Start/From:

Clock To: 1st Value: 2nd Value:

Value Percent: 5

Continuous Index:

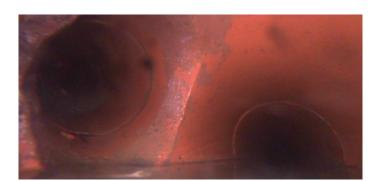
Within 8" of Joint:

Remarks:

5.000

NO

4.000



Code: TFA


Description: Tap Factory Active

Distance (ft): 21.0
Structural Grade: 0
O&M Grade: 0
Clock Start/From: 9

Clock To:

1st Value: 2nd Value:

Value Percent:
Continuous Index:
Within 8" of Joint:



Code: TFA

Description: Tap Factory Active

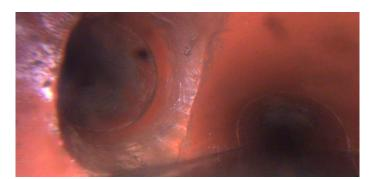
Distance (ft): 28.5
Structural Grade: 0
O&M Grade: 0
Clock Start/From: 3

Clock To:

1st Value: **4.000** 

2nd Value: Value Percent: Continuous Index: Within 8" of Joint:

Remarks:



Code: **TF** 

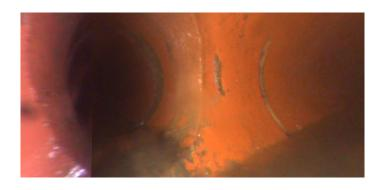
Description: Tap Factory

Distance (ft): 57.2
Structural Grade: 0
O&M Grade: 0
Clock Start/From: 9

Clock To:

1st Value: **4.000** 

2nd Value: Value Percent: Continuous Index: Within 8" of Joint:



Code: TFA

Description: Tap Factory Active

Distance (ft): 107.7
Structural Grade: 0
O&M Grade: 0
Clock Start/From: 3

Clock To:

1st Value: **4.000** 

2nd Value: Value Percent: Continuous Index: Within 8" of Joint:

Remarks:



Code: **TFD** 

Description: Tap Factory Defective

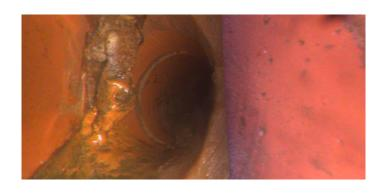
Distance (ft): 115.3
Structural Grade: 0
O&M Grade: 2
Clock Start/From: 9

Clock To:

1st Value: **4.000** 

2nd Value: Value Percent: Continuous Index: Within 8" of Joint:

Remarks: DAE



Code: DAE

Description: Deposits Attached Encrustation

Distance (ft): 115.3
Structural Grade: 0
O&M Grade: 2
Clock Start/From: 8
Clock To: 9
1st Value:

2nd Value:

Value Percent: 5.000

Continuous Index:

Within 8" of Joint:

Remarks:

NO



Code: OBZ

Description: Obstacle Other

Distance (ft): 132.9
Structural Grade: 0
O&M Grade: 5
Clock Start/From: 3
Clock To: 9
1st Value:
2nd Value:

Value Percent: 40.000

Continuous Index:

Within 8" of Joint: NO Remarks: MISC



Code: MGO

Description: General Observation

Distance (ft): 132.9
Structural Grade: 0
O&M Grade: 0

Clock Start/From:

Clock To: 1st Value: 2nd Value: Value Percent: Continuous Index:

Within 8" of Joint: NO

Remarks: REAR CAMERA



Code: TFA


Description: Tap Factory Active

Distance (ft): 160.3
Structural Grade: 0
O&M Grade: 0
Clock Start/From: 3

Clock To:

1st Value: **4.000** 

2nd Value: Value Percent: Continuous Index: Within 8" of Joint:



Code: **TF** 

Description: Tap Factory

Distance (ft): 167.5
Structural Grade: 0
O&M Grade: 0
Clock Start/From: 9

Clock To:

1st Value: **4.000** 

2nd Value: Value Percent: Continuous Index: Within 8" of Joint:

Remarks:



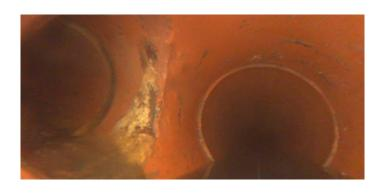


Distance (ft): 223.2
Structural Grade: 0
O&M Grade: 0
Clock Start/From: 9

Clock To:

1st Value: **4.000** 

2nd Value: Value Percent: Continuous Index: Within 8" of Joint:



Code: TFA

Description: Tap Factory Active

Distance (ft): 230.5
Structural Grade: 0
O&M Grade: 0
Clock Start/From: 3

Clock To:

1st Value: **4.000** 

2nd Value: Value Percent: Continuous Index: Within 8" of Joint:

Remarks:



Code: **TF** 

Description: Tap Factory

Distance (ft): 254.0
Structural Grade: 0
O&M Grade: 0
Clock Start/From: 9

Clock To:

1st Value: **4.000** 

2nd Value: Value Percent: Continuous Index: Within 8" of Joint:

.....



Code: TFC

Description: Tap Factory Capped

4.000

Distance (ft): 261.7
Structural Grade: 0
O&M Grade: 0
Clock Start/From: 3

Clock To:

1st Value:

2nd Value: Value Percent: Continuous Index: Within 8" of Joint:

Remarks:





Distance (ft): 280.4
Structural Grade: 0

O&M Grade: 0

Clock Start/From:

Clock To:
1st Value:
2nd Value:
Value Percent:
Continuous Index:

Within 8" of Joint: NO

Remarks: M-404-017