Profile/Photo Observation Report



Date: 09/02/2021 Weather: **PACP 7.0** Coding: Pipe Length (ft): 237.0 Owner: **City of Hobart** Pre Clean: **Light Cleaning** P.O.#: S. Bucklin PSR: P-404-018-017 YES502259 Surveyor:

Customer: City of Hobart Clean Date: 08/29/2021 Shape: C

Street: North Wabash Street Flow Control: Not Controlled

City: Hobart, IN Year Renewed: Location: Yard Tape/Media #:

Purpose: Routine Assessment Dia/Height: 10"
Use: Sanitary Sewage Pipe Material: VCP

Drain Area: Lining:

Category: NA

Comment:

Location Details: Direction of Survey: **Downstream**


US MH: M-404-017 DS MH: M-404-018 Total Length Surveyed (ft): 193.5

1.95 109.00 O&M Index: O&M Quick: O&M Rating: 4.00 5143 20.00 Structural Quick: Structural Rating: Structural Index: 2.11 129.00 5144 Overall Quick: Overall Rating: Overall Index:

	Position	Code	Observation	Video (sec)	Grade
M-404	017				
	0.	AMH	Manhole	1	NA
- 11	7\\\\.0	MWL	Miscellaneous Water Level	80	NA
- 11	0.	DSC(S01)	Deposits Settled Hard/Compacted	94	M 2
	<u></u>	OBN(S02)	Obstruction Construction Debris	116	M 2
- 11	5.4	TFC	Tap Factory Capped	160	NA
- 11	15.3	OBN(F02)	Obstruction Construction Debris	223	M 2
- 11	17.8	IRC	Infiltration Runner Connection	252	M 4
	18.1	TBD	Tap Break-in/Hammer Defective	296	M 3
	18.1	FM	Fracture Multiple	354	S 4
s -	18.1	DSC(F01)	Deposits Settled Hard/Compacted	370	M 2
ecti	22.4	DSF(S03)	Deposits Settled Fine	399	M 2
P D	27.1	FS	Fracture Spiral	483	S 3
Camera Direction	<u>27.1</u> 27.1	DAE	Deposits Attached Encrustation	522	M 2
Ca	38.4	TFC	Tap Factory Capped	588	NA
	45.6	TFC	Tap Factory Capped	645	NA
	60.8	В	Broken	767	S 4
1	60.8	DAE	Deposits Attached Encrustation	807	M 2
	62.4	RFL	Roots Fine Lateral	0	M 1
- 11	62.6	TBI	Tap Break-in Intruding	3	M 2

72.6	ISJ	Infiltration Stain Joint	89	M 1
72.6	RFJ	Roots Fine Joint	105	M 1
78.6	TFC	Tap Factory Capped	152	NA
80.6	TFC	Tap Factory Capped	179	NA
97.2	ISJ	Infiltration Stain Joint	286	M 1
112.4	ISJ	Infiltration Stain Joint	400	M 1
118.4	BSV(S04)	Broken Soil Visible	503	S 5
118.5	ISB	Infiltration Stain Barrel	528	M :
118.5	MWL	Miscellaneous Water Level	542	NA
122.9	BSV(F04)	Broken Soil Visible	648	S 5
144.1	TFC	Tap Factory Capped	861	NA
146.3	TFA	Tap Factory Activity	896	NA
152.5	ISJ	Infiltration Stain Joint	959	M :
189.2	TFC	Tap Factory Capped	1154	NA
192.8	DAE	Deposits Attached Encrustation	1271	M 2
192.8	RML	Roots Medium Lateral	1298	М 3
192.8	FM	Fracture Multiple	1320	S 4
193.5	TBI	Tap Break-in Intruding	1358	M 2
193.5	DSF(F03)	Deposits Settled Fine	1388	M
193.5	MSA	Miscellaneous Survey Abandoned	1397	NA

M 404 018



Description:

Manhole

Distance (ft):
Structural Grade:

O&M Grade:
Clock Start/From:
Clock To:
1st Value:
2nd Value:
Value Percent:
Continuous Index:

AMH

Within 8" of Joint: NO

Remarks: M-404-017



Code: MWL

Description: **Miscellaneous Water Level**

Distance (ft): .0 Structural Grade: 0 0 O&M Grade:

Clock Start/From:

Clock To: 1st Value: 2nd Value:

5.000 Value Percent:

Continuous Index:

Within 8" of Joint:

Remarks:

NO



DSC Code:

Description: **Deposits Settled Hard/Compacted**

Distance (ft): .0 Structural Grade: 0 O&M Grade: 2 Clock Start/From: 5 7 Clock To: 1st Value:

5.000 Value Percent: Continuous Index: **S01** Within 8" of Joint: YES

Remarks:

2nd Value:




Code: OBN Description: **Obstruction Construction Debris** Distance (ft): .5 Structural Grade: 0

2 O&M Grade: Clock Start/From: 5 Clock To: 7 1st Value: 2nd Value:

Value Percent: 5.000 Continuous Index: **S02** Within 8" of Joint: YES

Remarks:



TFC Code:

Description: **Tap Factory Capped**

Distance (ft): 5.4 Structural Grade: 0 O&M Grade: 0 Clock Start/From: 3

Clock To:

1st Value: 4.000

2nd Value: Value Percent: Continuous Index:

Within 8" of Joint: YES

Remarks:



Code: OBN

Description: Obstruction Construction Debris

Distance (ft): 15.3
Structural Grade: 0
O&M Grade: 2
Clock Start/From: 5
Clock To: 7

1st Value: 2nd Value:

Value Percent: 5.000
Continuous Index: F02
Within 8" of Joint: YES

Remarks:



Code: IRC

Description: Infiltration Runner Connection

Distance (ft): 17.8
Structural Grade: 0
O&M Grade: 4
Clock Start/From: 1

Clock To: 1st Value: 2nd Value: Value Percent: Continuous Index:

Within 8" of Joint: NO

Remarks:



Code: TBD

Description: Tap Break-in/Hammer Defective

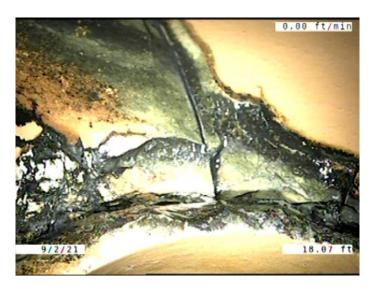
Distance (ft): 18.1
Structural Grade: 0
O&M Grade: 3
Clock Start/From: 2

Clock To:

1st Value: **6.000**

2nd Value: Value Percent: Continuous Index:

Within 8" of Joint: NO
Remarks: Debris



Code: FM

Description: Fracture Multiple

Distance (ft): 18.1
Structural Grade: 4

O&M Grade: 0

Clock Start/From: 1

Clock To: 5

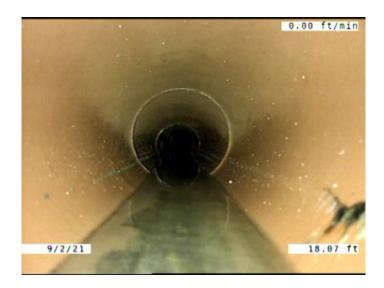
1st Value: 2

2nd Value: Value Percent:

Within 8" of Joint: NO

Remarks:

Continuous Index:



Code: DSC

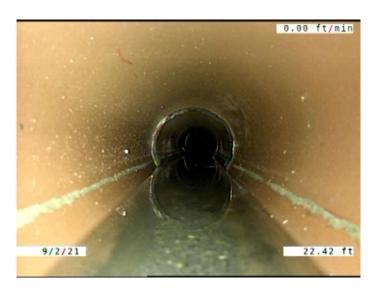
Description: **Deposits Settled Hard/Compacted**

Distance (ft): 18.1 Structural Grade: 0 2 O&M Grade: Clock Start/From: 5 Clock To: 7

1st Value: 2nd Value:

5.000 Value Percent: Continuous Index: F01 Within 8" of Joint: YES

Remarks:



DSF Code:


Description: **Deposits Settled Fine**

Distance (ft): 22.4 Structural Grade: 0 O&M Grade: 2 Clock Start/From: 5 7 Clock To: 1st Value:

5.000 Value Percent: Continuous Index: **S03** Within 8" of Joint: YES

Remarks:

2nd Value:



Code: FS

Description: **Fracture Spiral**

Distance (ft): 27.1 Structural Grade: 3 0 O&M Grade: Clock Start/From: 11 Clock To: 2

1st Value: 2nd Value: Value Percent: Continuous Index:

Within 8" of Joint:

Remarks:

YES



Code: DAE

Description: **Deposits Attached Encrustation**

27.1 Distance (ft): Structural Grade: 0 O&M Grade: 2 Clock Start/From: 8 Clock To: 1st Value:

2nd Value: Value Percent:

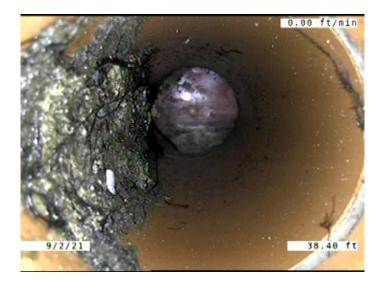
Continuous Index:

Within 8" of Joint:

Remarks:

YES

5.000



Code: TFC

Description: Tap Factory Capped

Distance (ft): 38.4
Structural Grade: 0

O&M Grade: 0

Clock Start/From: 10

Clock To:

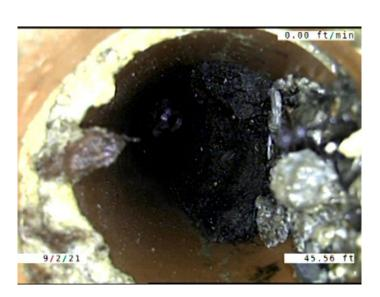
1st Value: **6.000**

2nd Value: Value Percent: Continuous Index:

Within 8" of Joint: YES

Remarks: ROOTS GROWING IN AROUND THE

CAP



Code: TFC

Description: Tap Factory Capped

Distance (ft): 45.6
Structural Grade: 0

O&M Grade: 0

Clock Start/From: 3

Clock To:


1st Value: **6.000**

2nd Value: Value Percent: Continuous Index:

Within 8" of Joint: YES

Remarks: ENCRUSTATION AT THE FIRST JOINT

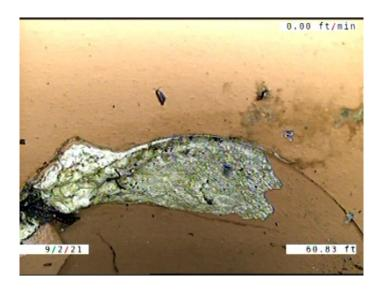
BACK AND ROOTS GROWING IN THE



Code: B
Description: Broken

Distance (ft): 60.8 Structural Grade: 4 O&M Grade: 0 Clock Start/From: 10 Clock To: 6 1st Value: 2nd Value: Value Percent: Continuous Index: Within 8" of Joint: YES

Remarks:



Code: DAE

Description: Deposits Attached Encrustation


Distance (ft): 60.8
Structural Grade: 0
O&M Grade: 2
Clock Start/From: 10
Clock To: 5
1st Value:
2nd Value:

Value Percent: 5.000

Continuous Index:

Within 8" of Joint: YES

Remarks:



Code: RFL

Description: Roots Fine Lateral

Distance (ft): 62.4
Structural Grade: 0

O&M Grade: 1

Clock Start/From: 1


Clock To: 4

1st Value: 2nd Value: Value Percent: Continuous Index:

Within 8" of Joint:

Remarks:

NO



Code: TBI

Description: Tap Break-in Intruding

Distance (ft): 62.6
Structural Grade: 0

O&M Grade: 2

Clock Start/From: 2

Clock To:


 1st Value:
 6.000

 2nd Value:
 1.000

Value Percent: Continuous Index:

Within 8" of Joint: YES

Remarks:



Code: ISJ

Description: **Infiltration Stain Joint**


Distance (ft): 72.6 Structural Grade: 0 O&M Grade: 1 Clock Start/From: 8 Clock To: 1st Value: 2nd Value:

Value Percent: Continuous Index:

Within 8" of Joint:

Remarks:

YES




RFJ Code:

Description: **Roots Fine Joint**

Distance (ft): 72.6 Structural Grade: 0 O&M Grade: 1 Clock Start/From: 1 2 Clock To: 1st Value: 2nd Value: Value Percent: Continuous Index: YES

Remarks:

Within 8" of Joint:



Code: TFC

Description: **Tap Factory Capped**

Distance (ft): 78.6 Structural Grade: 0 O&M Grade: 0 Clock Start/From: 10

Clock To:

1st Value: 6.000

2nd Value: Value Percent: Continuous Index:

Within 8" of Joint:

Remarks:

YES



TFC Code:

Description: **Tap Factory Capped**

80.6 Distance (ft): Structural Grade: 0 O&M Grade: 0 Clock Start/From: 2

Clock To:


1st Value: 6.000

2nd Value: Value Percent: Continuous Index:

Within 8" of Joint:

Remarks:

YES



Code: ISJ

Description: Infiltration Stain Joint

Distance (ft): 97.2
Structural Grade: 0
O&M Grade: 1
Clock Start/From: 8
Clock To: 4

1st Value: 2nd Value: Value Percent: Continuous Index:

Within 8" of Joint: YES

Remarks:



Code: ISJ


Description: Infiltration Stain Joint

Distance (ft): 112.4
Structural Grade: 0
O&M Grade: 1
Clock Start/From: 8
Clock To: 4
1st Value:
2nd Value:
Value Percent:

Within 8" of Joint: YES

Remarks:

Continuous Index:



9/2/21

Code: **BSV**

Description: **Broken Soil Visible**

Distance (ft): 118.4 Structural Grade: 5 O&M Grade: 0

Clock Start/From: 9 Clock To: 3

1st Value: 2nd Value: Value Percent:

Continuous Index: **S04** Within 8" of Joint: YES

Remarks:

0.00 ft/min

118.49 ft

ISB Code:


Description: **Infiltration Stain Barrel**

Distance (ft): 118.5 Structural Grade: 0 O&M Grade: 1 Clock Start/From: 9 3 Clock To:

1st Value: 2nd Value: Value Percent: Continuous Index:

Within 8" of Joint: YES

Remarks:



Code: MWL

Description: **Miscellaneous Water Level**

Distance (ft): 118.5 Structural Grade: 0 0 O&M Grade:

Clock Start/From:

Clock To: 1st Value: 2nd Value:


Value Percent: 15.000

Continuous Index:

Within 8" of Joint:

Remarks:

NO



BSV Code:

Description: **Broken Soil Visible**

Distance (ft): 122.9 Structural Grade: 5 O&M Grade: 0 Clock Start/From: 9 3 Clock To: 1st Value:

2nd Value: Value Percent:

Continuous Index: F04 Within 8" of Joint: YES

Remarks:



Code: TFC

Description: Tap Factory Capped

Distance (ft): 144.1
Structural Grade: 0
O&M Grade: 0
Clock Start/From: 9

Clock To:


1st Value: **6.000**

2nd Value: Value Percent: Continuous Index:

Within 8" of Joint:

Remarks:

YES



Code: TFA

Description: Tap Factory Activity

Distance (ft): 146.3
Structural Grade: 0
O&M Grade: 0
Clock Start/From: 2

Clock To:


1st Value: **6.000**

2nd Value: Value Percent: Continuous Index:

Within 8" of Joint: YES

Remarks:

iks.



Code: ISJ

Description: **Infiltration Stain Joint**


Distance (ft): 152.5 Structural Grade: 0 O&M Grade: 1 Clock Start/From: 9 Clock To: 3

1st Value: 2nd Value: Value Percent: Continuous Index:

Within 8" of Joint:

Remarks:

YES



TFC Code:

Description: **Tap Factory Capped**

Distance (ft): 189.2 Structural Grade: 0 O&M Grade: 0 Clock Start/From: 10

Clock To:

1st Value: 4.000

2nd Value: Value Percent: Continuous Index:

Within 8" of Joint: YES

Remarks:



Code: DAE

Description: **Deposits Attached Encrustation**

Distance (ft): 192.8 Structural Grade: 0 2 O&M Grade: Clock Start/From: 9 Clock To: 3

1st Value: 2nd Value:

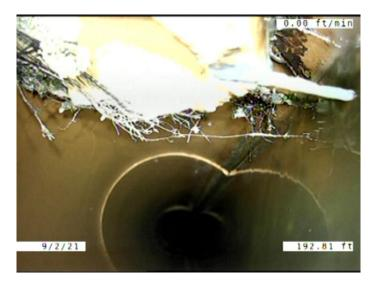
Value Percent: 5.000

Continuous Index:

Within 8" of Joint:

Remarks:

NO



Code: **RML**

Description: **Roots Medium Lateral**

Distance (ft): 192.8 Structural Grade: 0 O&M Grade: 3 Clock Start/From: 1 Clock To: 4 1st Value:

2nd Value:

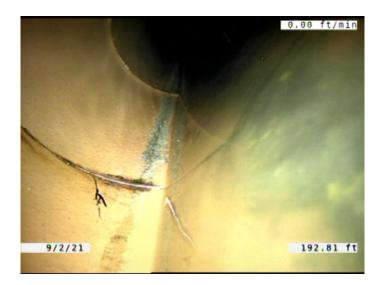
Value Percent: 5.000

Continuous Index:

Within 8" of Joint:

Remarks:

NO



Code: FΜ

Description: **Fracture Multiple**

Distance (ft): 192.8 Structural Grade: 4 O&M Grade: 0 Clock Start/From: 12 Clock To: 12


1st Value: 2nd Value: Value Percent:

Continuous Index:

Within 8" of Joint:

Remarks:

NO



TBI Code:

Description: **Tap Break-in Intruding**

Distance (ft): 193.5 Structural Grade: 0 O&M Grade: 2 Clock Start/From: 2

Clock To:

1st Value: 6.000 2nd Value: 3.000

Value Percent: Continuous Index:

Within 8" of Joint: NO

Remarks:



Code: **DSF**


Description: Deposits Settled Fine

Distance (ft): 193.5
Structural Grade: 0
O&M Grade: 2
Clock Start/From: 5
Clock To: 7

1st Value: 2nd Value:

Value Percent: 5.000
Continuous Index: F03
Within 8" of Joint: YES

Remarks:



Code: MSA

Description: Miscellaneous Survey Abandoned

Distance (ft): 193.5
Structural Grade: 0
O&M Grade: 0

Clock Start/From:

Clock To:
1st Value:
2nd Value:
Value Percent:
Continuous Index:

Within 8" of Joint: NO

Remarks: CAMERA CANT MAKE IT PAST

PROTRUDING TAP. MADE IT TO THE