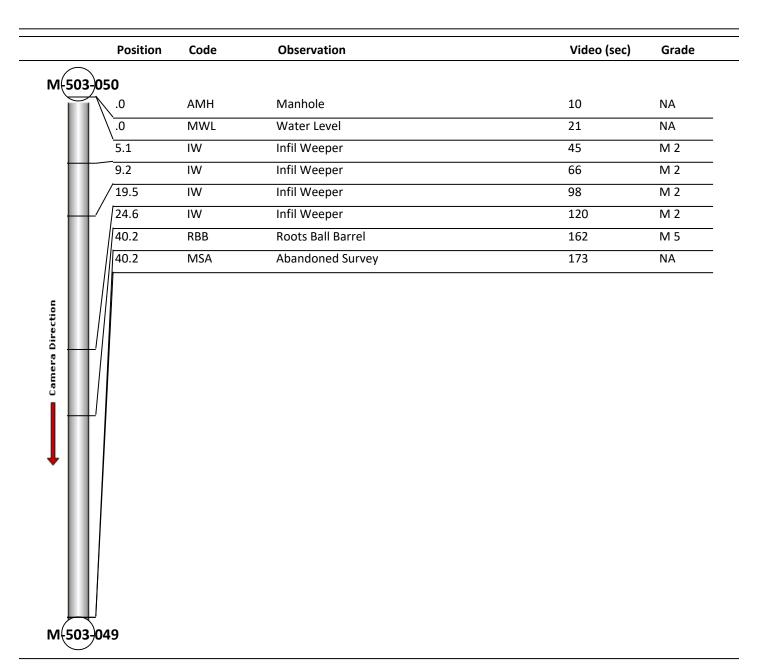
| Date: | 04/14/2018 | Weather: | | | Coding: | PACP 6.0 |
|-------------------|------------|--------------|-----------------|---------|---------------------|---------------|
| Pipe Length (ft): | 279.4 | Owner: | NA | | Pre Clean: | Not Known |
| P.O.#: | | Surveyor: | Jen Costello | | PSR: | P-503-049-050 |
| Customer: | | Clean Date: | 01/01/1900 | | Shape: | С |
| Street: | W 40th ave | | Flow Control: | | Not Controlled | |
| City: | Hobart, IN | | Year Renewed | : | | |
| Location: | Other | | Tape/Media # | : | | |
| Purpose: | Not Known | | Dia/Height: | | 10" | |
| Use: | Sanitary | | Material: | | VCP | |
| Drain Area: | NA | | Lining: | | | |
| Category: | NA | | | | | |
| Comment: | | | | | | |
| Location Details: | | | Direction of Su | urvey: | Downstream | |
| US MH: | A-503-050 | DS MH: | M-503-049 | Total L | ength Surveyed (ft) | 40.2 |
| 0&M Index: | 2.60 | O&M Quick: | 5 | 124 | O&M Rating: | 13.00 |
| Structural Index: | 0.00 | Structural Q | | 000 | Structural Rating: | 0.00 |
| Overall Index: | 2.60 | Overall Quic | _ | 124 | Overall Rating: | 13.00 |





| Code: Description: | AMH Manhole |
|-----------------------|----------------|
| Distance (ft): | .0 |
| Structural Grade: | 0 |
| O&M Grade: | 0 |
| Clock Start/From: | |
| Clock To: | |
| 1st Value: | |
| 2nd Value: | |
| Value Percent: | |
| Continuous Index: | |
| Within 8" of Joint: | NO |
| Remarks: | M-503-050 |




Code: MWL Description: Water Level

| Distance (ft): | .0 |
|---------------------|--------|
| Structural Grade: | 0 |
| O&M Grade: | 0 |
| Clock Start/From: | |
| Clock To: | |
| 1st Value: | |
| 2nd Value: | |
| Value Percent: | 20.000 |
| Continuous Index: | |
| Within 8" of Joint: | NO |
| Remarks: | |
| | |



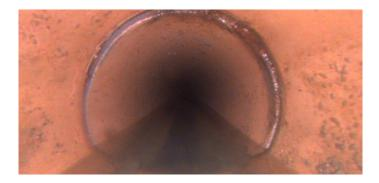
| Code: Description: | IW Infil Weeper |
|-----------------------|--------------------|
| Distance (ft): | 5.1 |
| Structural Grade: | 0 |
| O&M Grade: | 2 |
| Clock Start/From: | 1 |
| Clock To: | 4 |
| 1st Value: | |
| 2nd Value: | |
| Value Percent: | |
| Continuous Index: | |
| Within 8" of Joint: | YES |
| Remarks: | |
| | |



| Code: Description: | IW Infil Weeper |
|-----------------------|--------------------|
| | |
| Distance (ft): | 9.2 |
| Structural Grade: | 0 |
| O&M Grade: | 2 |
| Clock Start/From: | 8 |
| Clock To: | 4 |
| 1st Value: | |
| 2nd Value: | |
| Value Percent: | |
| Continuous Index: | |
| Within 8" of Joint: | YES |
| Remarks: | |




| Code: Description: | IW Infil Weeper |
|---|--------------------------|
| Distance (ft): Structural Grade: O&M Grade: Clock Start/From: Clock To: 1st Value: 2nd Value: Value Percent: Continuous Index: Within 8" of Joint: | 19.5 0 2 8 4 |
| Remarks: | TES |



| Code: | IW |
|--------------|--------------|
| Description: | Infil Weeper |

| Distance (ft): | 24.6 |
|---------------------|------|
| Structural Grade: | 0 |
| O&M Grade: | 2 |
| Clock Start/From: | 12 |
| Clock To: | 4 |
| 1st Value: | |
| 2nd Value: | |
| Value Percent: | |
| Continuous Index: | |
| Within 8" of Joint: | YES |
| Remarks: | |



| Code: Description: | RBB Roots Ball Barrel |
|---|---|
| Distance (ft): Structural Grade: O&M Grade: Clock Start/From: Clock To: 1st Value: 2nd Value: Value Percent: Continuous Index: Within 8" of Joint: | 40.2 0 5 12 12 100.000 NO |
| Remarks: | |



Code: MSA Description: Abandoned Survey

| Distance (ft): | 40.2 |
|---------------------|-------|
| Structural Grade: | 0 |
| O&M Grade: | 0 |
| Clock Start/From: | |
| Clock To: | |
| 1st Value: | |
| 2nd Value: | |
| Value Percent: | |
| Continuous Index: | |
| Within 8" of Joint: | NO |
| Remarks: | ROOTS |
| | |