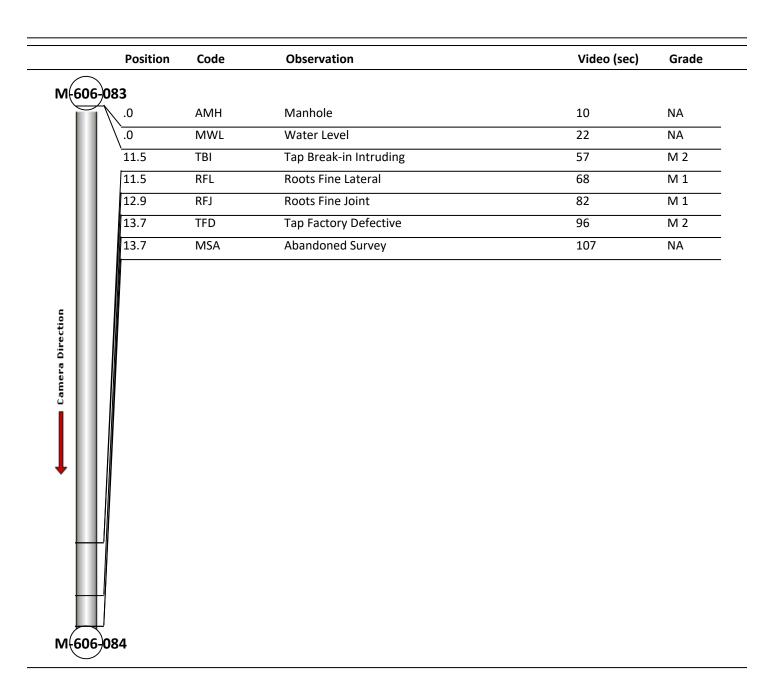
| Profile/Photo Observation Report | | | | | | |
|--|-----------------------|--|--------------------------------|---------|---|---|
| Date: Pipe Length (ft) P.O.#: Customer: | 04/08/2018): 85.1 | Weather: Owner: Surveyor: Clean Date: | NA Jen Costell 01/01/190 | | Coding: Pre Clean: PSR: Shape: | PACP 6.0 No Pre-Cleaning P-606-083-084 C |
| Street: | FOXCROFT STREET | | Flow Contro | | Not Controlled | |
| City: | Hobart, IN | | Year Renew | ed: | | |
| Location: | Yard | | Tape/Media | #: | | |
| Purpose: | Routine Assessment | t | Dia/Height: | | 10" | |
| Use: | Sanitary | | Material: | | VCP | |
| Drain Area: | NA | | Lining: | | | |
| Category: | NA | | | | | |
| Comment: | | | | | | |
| Location Detail | s: | | Direction of | Survey: | Upstream | |
| US MH: | M-606-084 | DS MH: | M-606-083 | ٦ | Fotal Length Surveyed (ft): | 13.7 |
| 0&M Index: | 1.50 | O&M Quick: | | 2212 | O&M Rating: | 6.00 |
| structural Index: | 0.00 | Structural Qu | uick: | 0000 | Structural Rating: | 0.00 |
| Overall Index: | 1.50 | Overall Quick | <: | 2212 | Overall Rating: | 6.00 |






| Code: Description: | AMH Manhole |
|-----------------------|----------------|
| Distance (ft): | .0 |
| Structural Grade: | 0 |
| O&M Grade: | 0 |
| Clock Start/From: | |
| Clock To: | |
| 1st Value: | |
| 2nd Value: | |
| Value Percent: | |
| Continuous Index: | |
| Within 8" of Joint: | NO |
| Remarks: | M-606-083 |



Code: MWL Description: Water Level

| Distance (ft): | .0 |
|---------------------|-------|
| Structural Grade: | 0 |
| O&M Grade: | 0 |
| Clock Start/From: | |
| Clock To: | |
| 1st Value: | |
| 2nd Value: | |
| Value Percent: | 5.000 |
| Continuous Index: | |
| Within 8" of Joint: | NO |
| Remarks: | |
| | |

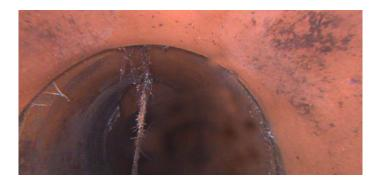


| TBI Tap Break-in Intruding |
|-------------------------------|
| 11.5 |
| 0 |
| 2 |
| 1 |
| |
| 4.000 |
| 1.000 |
| |
| |
| |
| rml |
| |



Code:RFLDescription:Roots Fine LateralDistance (ft):11.5Structural Grade:0O&M Grade:1

Clock Start/From: 12 Clock To: 1st Value: 2nd Value: Value Percent: Continuous Index: Within 8" of Joint: NO Remarks:



| RFJ | |
|-------------------------|--|
| Roots Fine Joint | |
| | |
| | |
| 12.9 | |
| 0 | |
| 1 | |
| 8 | |
| 4 | |
| | |
| | |
| | |
| | |
| YES | |
| | |

Remarks:



Code: TFD Description: Tap Factory Defective Distance (ft): 13.7 Structural Grade: 0

O&M Grade: 2 Clock Start/From: 11 Clock To: 4.000 1st Value: 4.000 2nd Value: 4.000 2nd Value: 4.000 Value Percent: 4.000 Value Percent: 4.000 Value Percent: 7 Continuous Index: 7 Within 8" of Joint: 7 Remarks: 7

Code: Description: MSA Abandoned Survey



| Distance (ft): | 13.7 |
|---------------------|---------|
| Structural Grade: | 0 |
| O&M Grade: | 0 |
| Clock Start/From: | |
| Clock To: | |
| 1st Value: | |
| 2nd Value: | |
| Value Percent: | |
| Continuous Index: | |
| Within 8" of Joint: | NO |
| Remarks: | unknown |
| | |