Profile/Photo Observation Report



Date: 03/28/2018 Weather: **PACP 6.0** Coding: Pipe Length (ft): 198.6 Owner: NA Pre Clean: **Not Known** P.O.#: PSR: P-803-016-015 Surveyor: Selasie Honu

Customer: Clean Date: 01/01/1900 Shape: C

Street: ALLEY BETWEEN N LIBERTY ST & N L Flow Control: Not Controlled

City: Hobart, IN Year Renewed: Location: Other Tape/Media #:

Purpose: Not Known Dia/Height: 10"
Use: Sanitary Material: VCP

Drain Area: NA Lining:

Category: NA

Comment:

Location Details: Direction of Survey: **Downstream**

US MH: M-803-015 DS MH: M-803-016 Total Length Surveyed (ft): 68.8

1.83 332A 44.00 O&M Index: O&M Quick: O&M Rating: 3.00 3200 6.00 Structural Quick: Structural Rating: Structural Index: 352A 1.92 50.00 Overall Quick: Overall Rating: Overall Index:

	Position	Code	Observation	Video (sec)	Grad
303-0	15				
	.0	AMH	Manhole	10	NA
	0.	MWL	Water Level	21	NA
	\\ <u>.</u> 5	TFA	Tap Factory Active	34	NA
	2.6	CM	Crack Multiple	50	S 3
	\ \\ 4.5	TF	Tap Factory	66	NA
\ 	5.2	CM	Crack Multiple	79	S 3
	8.1	DAE	Deposits Attached Encrustation	95	M 2
	13.5	RFJ	Roots Fine Joint	117	M 1
-	13.8	IW(S01)	Infil Weeper	129	M 2
	16.9	RFJ	Roots Fine Joint	147	M 1
	24.9	RFJ	Roots Fine Joint	174	M 1
_	33.4	RFJ	Roots Fine Joint	203	M 1
<u> </u>	37.2	RFJ	Roots Fine Joint	222	M 1
	39.9	RFJ	Roots Fine Joint	239	M 1
	43.7	DAE	Deposits Attached Encrustation	258	M 2
	45.9	TF	Tap Factory	273	NA
	61.0	RMJ	Roots Medium Joint	314	M 3
	64.4	RMJ	Roots Medium Joint	332	M 3
	67.0	TFD	Tap Factory Defective	349	M 2
	67.0	RFL	Roots Fine Lateral	359	M 1
	68.1	RMJ	Roots Medium Joint	372	M 3
	68.1	IW(F01)	Infil Weeper	383	M 2
	68.8	MSA	Abandoned Survey	396	NA
\equiv	/				



Code: AMH
Description: Manhole

Distance (ft):

Structural Grade:

O&M Grade:

Clock Start/From:

Clock To:

1st Value:

2nd Value:

Value Percent:

Continuous Index:

Within 8" of Joint:

NO

Remarks: M-803-015



Code: MWL
Description: Water Level

Distance (ft): .0
Structural Grade: 0
O&M Grade: 0

Clock Start/From:

Clock To: 1st Value: 2nd Value:

Value Percent: 5.000

Continuous Index:

Within 8" of Joint:

Remarks:

NO



Code: **TFA**

Description: Tap Factory Active

Distance (ft): .5
Structural Grade: 0
O&M Grade: 0
Clock Start/From: 10

Clock To:

1st Value: **4.000**

2nd Value: Value Percent: Continuous Index: Within 8" of Joint:



Code: CM

Description: Crack Multiple

Distance (ft): 2.6
Structural Grade: 3
O&M Grade: 0
Clock Start/From: 9
Clock To: 10

1st Value: 2nd Value: Value Percent: Continuous Index:

Within 8" of Joint:

Remarks:

YES



Code: **TF**

Description: Tap Factory

Distance (ft): 4.5
Structural Grade: 0

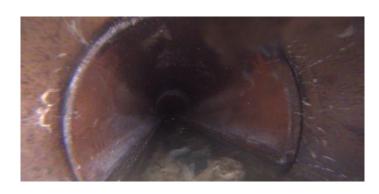
O&M Grade: 0

Clock Start/From: 2

Clock To:

1st Value: **4.000**

2nd Value: Value Percent: Continuous Index: Within 8" of Joint:



Code: CM

Description: Crack Multiple

Distance (ft): 5.2
Structural Grade: 3
O&M Grade: 0
Clock Start/From: 8
Clock To: 4
1st Value:

1st Value: 2nd Value: Value Percent: Continuous Index:

Within 8" of Joint:

Remarks:

YES



Code: DAE

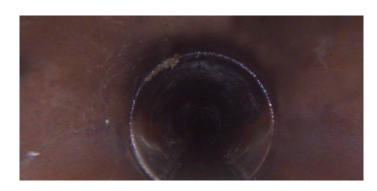
Description: Deposits Attached Encrustation

Distance (ft): 8.1
Structural Grade: 0
O&M Grade: 2
Clock Start/From: 8
Clock To: 4
1st Value:
2nd Value:

Value Percent: 5.000

Continuous Index:

Within 8" of Joint: YES



Description: Roots Fine Joint

Distance (ft): 13.5
Structural Grade: 0

O&M Grade: 1

Clock Start/From: 10

Clock To: 11

1st Value:

1st Value: 2nd Value: Value Percent: Continuous Index:

Within 8" of Joint:

Remarks:

Remarks:


YES



Code: IW

Description: Infil Weeper

Distance (ft): 13.8 Structural Grade: 0 O&M Grade: 2 Clock Start/From: 8 4 Clock To: 1st Value: 2nd Value: Value Percent: Continuous Index: **S01** Within 8" of Joint: YES



Description: Roots Fine Joint

Distance (ft): 16.9
Structural Grade: 0
O&M Grade: 1
Clock Start/From: 12
Clock To: 2
1st Value:
2nd Value:
Value Percent:
Continuous Index:

Within 8" of Joint:

Remarks:

YES



Code: RFJ

Description: Roots Fine Joint

Distance (ft): 24.9
Structural Grade: 0
O&M Grade: 1
Clock Start/From: 9
Clock To: 3
1st Value:
2nd Value:
Value Percent:
Continuous Index:

Within 8" of Joint: YES



Description: Roots Fine Joint

Distance (ft): 33.4
Structural Grade: 0

O&M Grade: 1

Clock Start/From: 11

Clock To: 1

1st Value: 2


2nd Value: Value Percent: Continuous Index:

Within 8" of Joint:

Remarks:

YES

YES



Code: RFJ

Description: Roots Fine Joint

Distance (ft): 37.2
Structural Grade: 0
O&M Grade: 1
Clock Start/From: 11
Clock To: 1
1st Value:
2nd Value:
Value Percent:
Continuous Index:

marke.

Within 8" of Joint:



Description: Roots Fine Joint

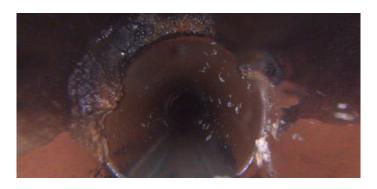
Distance (ft): 39.9
Structural Grade: 0
O&M Grade: 1
Clock Start/From: 12

Clock To: 1st Value: 2nd Value: Value Percent: Continuous Index:

Within 8" of Joint:

Remarks:

YES



Code: DAE

Description: Deposits Attached Encrustation

Distance (ft): 43.7
Structural Grade: 0
O&M Grade: 2
Clock Start/From: 8
Clock To: 4
1st Value:

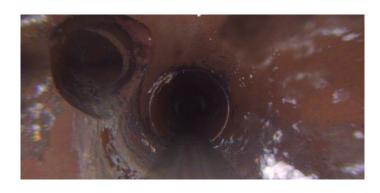
Value Percent: 10.000

Continuous Index:

Within 8" of Joint: YES

Remarks:

2nd Value:



Code: **TF**

Description: Tap Factory

Distance (ft): 45.9
Structural Grade: 0
O&M Grade: 0
Clock Start/From: 10

Clock To:

1st Value: **4.000**

2nd Value: Value Percent: Continuous Index: Within 8" of Joint:

Remarks:



Description: Roots Medium Joint



Distance (ft): 61.0
Structural Grade: 0
O&M Grade: 3
Clock Start/From: 7
Clock To: 5
1st Value:

2nd Value:

Value Percent: 15.000

Continuous Index:

Within 8" of Joint: YES



Code: RMJ

Description: Roots Medium Joint

Distance (ft): 64.4
Structural Grade: 0

O&M Grade: 3

Clock Start/From: 8

Clock To: 4

1st Value: 2nd Value:

Value Percent: 10.000

Continuous Index:

Within 8" of Joint:

Remarks:

YES



Code: **TFD**

Description: Tap Factory Defective

Distance (ft): 67.0
Structural Grade: 0
O&M Grade: 2
Clock Start/From: 2

Clock To:

1st Value: **4.000**

2nd Value: Value Percent: Continuous Index: Within 8" of Joint:

Remarks: ROOTS



Code: RFL

Description: Roots Fine Lateral

Distance (ft): 67.0
Structural Grade: 0
O&M Grade: 1
Clock Start/From: 2

Clock To: 1st Value: 2nd Value: Value Percent: Continuous Index:

Within 8" of Joint:

Remarks:

NO



Code: RMJ

Description: Roots Medium Joint

Distance (ft): 68.1
Structural Grade: 0

O&M Grade: 3

Clock Start/From: 3

Clock To: 5

1st Value: 2nd Value:

Value Percent: 10.000

Continuous Index:

Within 8" of Joint: YES



Code: IW

Description: Infil Weeper

Distance (ft): 68.1
Structural Grade: 0
O&M Grade: 2
Clock Start/From: 8
Clock To: 4

1st Value: 2nd Value: Value Percent:

Continuous Index: F01
Within 8" of Joint: YES

Remarks:

Code: MSA

Description: Abandoned Survey



Distance (ft): 68.8
Structural Grade: 0

O&M Grade: 0

Clock Start/From:

Clock To:
1st Value:
2nd Value:
Value Percent:
Continuous Index:

Within 8" of Joint: NO

Remarks: CAMERA STOPPED