Profile/Pho	oto Observatior	n Report			RedZone
Date:	10/01/2018	Weather:		Coding:	PACP 6.0
Pipe Length (ft)	: <b>301.5</b>	Owner:	NA	Pre Clean:	Not Known
P.O.#:		Surveyor:	Michael Carlino	PSR:	P-803-032-033
Customer:		Clean Date:	01/01/1900	Shape:	С
Street:	ALLEY BETWEEN N	I INDIANA ST & N	Flow Control:	Not Controlled	
City:	Hobart, IN		Year Renewed:		
Location:	Light Highway		Tape/Media #:		
Purpose:	Routine Assessme	ent	Dia/Height:	12"	
Use:	Sanitary		Material:	VCP	
Drain Area:	NA		Lining:		
Category:	NA				
Comment:					
Location Details	s:		Direction of Surve	ey: Downstream	
US MH:	M-803-033	DS MH:	M-803-032	Total Length Surveyed (ft)	): <b>153.2</b>
0&M Index:	1.78	O&M Quick:	3223	O&M Rating:	16.00
tructural Index:	0.00	Structural Qui	ck: 0000		0.00
Overall Index:	1.78	Overall Quick:	3223	Overall Rating:	16.00

M-803-033	0	АМН	Manhole	10	
	0	AMH	Manhole	10	
	0			10	NA
		MWL	Water Level	20	NA
	8.5	TF	Tap Factory	48	NA
$\overline{1}$	.8.6	TF	Tap Factory	79	NA
5	9.0	TF	Tap Factory	170	NA
7	′5.4	TF	Tap Factory	213	NA
8	31.7	DAE	Deposits Attached Encrustation	237	M 2
9  9	3.2	RFJ	Roots Fine Joint	270	M 1
9	9.8	DAE	Deposits Attached Encrustation	294	M 2
s - 1	.04.1	RFJ	Roots Fine Joint	313	M 1
Ţ	.07.8	RFJ	Roots Fine Joint	331	M 1
	.35.3	RFJ	Roots Fine Joint	397	M 1
Camera Direction	.40.6	TFD	Tap Factory Defective	418	M 2
<u>ة</u>	.41.3	RMJ	Roots Medium Joint	430	M 3
	.51.8	DAE	Deposits Attached Encrustation	461	M 3
/ <b>[</b> 1	.53.2	MSA	Abandoned Survey	475	NA



Code: Description:	AMH Manhole
Distance (ft):	.0
Structural Grade:	0
O&M Grade:	0
Clock Start/From:	
Clock To:	
1st Value:	
2nd Value:	
Value Percent:	
Continuous Index:	
Within 8" of Joint:	NO
Remarks:	M-803-033

Thursday, November 16, 2023

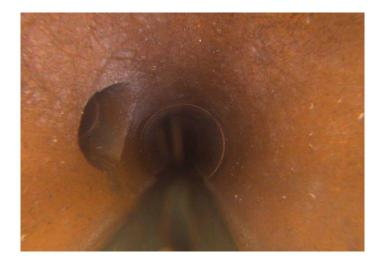
M(803)032




Code:	MWL
Description:	Water Level
Distance (ft):	.0
( )	.0
Structural Grade:	0
O&M Grade:	0
Clock Start/From:	
Clock To:	
1st Value:	
2nd Value:	
Value Percent:	10.000
Continuous Index:	
Within 8" of Joint:	NO
Remarks:	



Code: Description:	TF Tap Factory
Distance (ft): Structural Grade: O&M Grade: Clock Start/From: Clock To: 1st Value: 2nd Value: Value Percent: Continuous Index: Within 8" of Joint:	8.5 0 0 3 6.000
Remarks:	



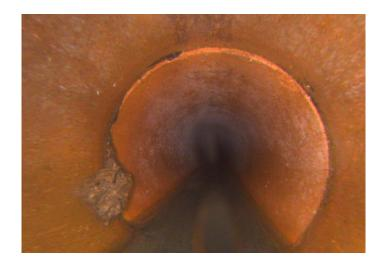
Code:	TF
Description:	Tap Factory
Distance (ft):	18.6
Structural Grade:	0
O&M Grade:	0
Clock Start/From:	9
Clock To:	
1st Value:	6.000
2nd Value:	
Value Percent:	
Continuous Index:	
Within 8" of Joint:	
Remarks:	



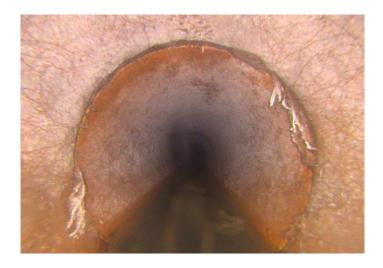
Code: Description:	TF Tap Factory
Distance (ft):	59.0
Structural Grade:	0
O&M Grade:	0
Clock Start/From:	3
Clock To:	
1st Value:	6.000
2nd Value:	
Value Percent:	
Continuous Index:	
Within 8" of Joint:	
Remarks:	



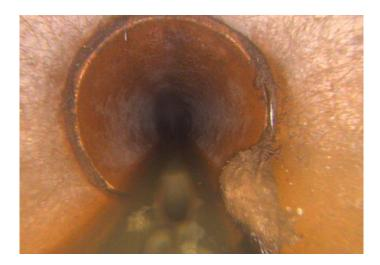
Code:	TF
Description:	Tap Factory
Distance (ft):	75.4
Structural Grade:	0
O&M Grade:	0
Clock Start/From:	10
Clock To:	
1st Value:	6.000
2nd Value:	
Value Percent:	
Continuous Index:	
Within 8" of Joint:	
Remarks:	



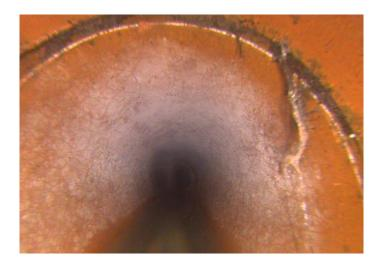
DAE Deposits Attached Encrustation
81.7
0
2
8
5.000
YES




Code:	RFJ
Description:	<b>Roots Fine Joint</b>
Distance (ft):	02.2
Distance (ft):	93.2
Structural Grade:	0
O&M Grade:	1
Clock Start/From:	8
Clock To:	3
1st Value:	
2nd Value:	
Value Percent:	
Continuous Index:	
Within 8" of Joint:	YES
Remarks:	



Code: Description:	DAE Deposits Attached Encrustation
Distance (ft):	99.8
Structural Grade:	0
O&M Grade:	2
Clock Start/From:	4
Clock To:	
1st Value:	
2nd Value:	
Value Percent:	5.000
Continuous Index:	
Within 8" of Joint:	YES
Remarks:	



Code: Description:	RFJ Roots Fine Joint
Distance (ft):	104.1
Structural Grade:	0
O&M Grade:	1
Clock Start/From:	2
Clock To:	
1st Value:	
2nd Value:	
Value Percent:	
Continuous Index:	
Within 8" of Joint:	YES
Remarks:	



Code: Description:	RFJ Roots Fine Joint
Distance (ft):	107.8
Structural Grade:	0
O&M Grade:	1
Clock Start/From:	2
Clock To:	4
1st Value:	
2nd Value:	
Value Percent:	
Continuous Index:	
Within 8" of Joint:	YES
Remarks:	



Code:	RFJ
Description:	<b>Roots Fine Joint</b>
Distance (ft):	135.3
( <i>)</i>	
Structural Grade:	0
O&M Grade:	1
Clock Start/From:	10
Clock To:	3
1st Value:	
2nd Value:	
Value Percent:	
Continuous Index:	
Within 8" of Joint:	YES
Remarks:	



Code: Description:	TFD Tap Factory Defective
Distance (ft): Structural Grade: O&M Grade: Clock Start/From: Clock To:	140.6 0 2 10
1st Value: 2nd Value: Value Percent: Continuous Index: Within 8" of Joint: Remarks:	6.000 Connection Offset



Code: Description:	RMJ Roots Medium Joint
Distance (ft):	141.3
Structural Grade:	0
O&M Grade:	3
Clock Start/From:	5
Clock To:	
1st Value:	
2nd Value:	
Value Percent:	5.000
Continuous Index:	
Within 8" of Joint:	YES
Remarks:	



Code: Description:	DAE Deposits Attached Encrustation
Distance (ft): Structural Grade: O&M Grade: Clock Start/From: Clock To: 1st Value: 2nd Value: Value Percent: Continuous Index: Within 8" of Joint: Remarks:	151.8 0 3 3 15.000 YES



Code:	MSA
Description:	Abandoned Survey
Distance (ft):	153.2
Structural Grade:	0
O&M Grade:	0
Clock Start/From: Clock To: 1st Value: 2nd Value:	
Value Percent: Continuous Index: Within 8" of Joint: Remarks:	NO Unable to pass DAE