## **Profile/Photo Observation Report**



Date: 09/30/2018 Weather: **PACP 6.0** Coding: Pipe Length (ft): 235.7 Owner: NA Pre Clean: **Not Known** P.O.#: PSR: P-803-046-056 Surveyor: Selasie Honu

Customer: Clean Date: 01/01/1900 Shape: C

Street: HIGH ST & N KELLY ST Flow Control: Not Controlled

City: Hobart, IN Year Renewed:
Location: Light Highway Tape/Media #:

Purpose: Routine Assessment Dia/Height: 12"
Use: Sanitary Material: VCP

Drain Area: NA Lining:

Category: NA

Comment:

Location Details: Direction of Survey: **Downstream** 

US MH: M-803-046 DS MH: M-804-056 Total Length Surveyed (ft): 225.6

1.00 1C00 24.00 O&M Index: O&M Quick: O&M Rating: 3.20 323.00 Structural Quick: Structural Rating: Structural Index: 2.78 347.00 Overall Index: Overall Quick: Overall Rating:

	Position	Code	Observation	Video (sec)	Grade
I <del>(</del> 803-)04	6				
	.0	AMH	Manhole	10	NA
	.0	MWL	Water Level	21	NA
	7.3	FS	Fracture Spiral	47	S 3
	9.9	RFJ	Roots Fine Joint	64	M 1
	9.9	FC	Fracture Circumferential	76	S 2
	12.5	FM(S01)	Fracture Multiple	92	S 4
	32.1	RFJ	Roots Fine Joint	143	M 1
	41.1	FM(F01)	Fracture Multiple	173	S 4
	46.8	FM	Fracture Multiple	195	S 4
	48.6	FC	Fracture Circumferential	211	S 2
	50.4	FM	Fracture Multiple	226	S 4
	54.3	FM	Fracture Multiple	245	S 4
	56.7	FM	Fracture Multiple	262	S 4
	57.9	TF	Tap Factory	276	NA
	58.5	FS	Fracture Spiral	289	S 3
	60.7	FM	Fracture Multiple	305	S 4
	61.6	TF	Tap Factory	318	NA
	62.2	TF	Tap Factory	331	NA
	62.5	FC	Fracture Circumferential	343	S 2

64.4	RFJ	Roots Fine Joint	358	M 1
64.4	FM	Fracture Multiple	369	S 4
68.4	FS	Fracture Spiral	389	S 3
70.7	FL	Fracture Longitudinal	405	S 3
70.9	FM	Fracture Multiple	417	S 4
74.6	FS	Fracture Spiral	436	S 3
78.7	FL	Fracture Longitudinal	455	S 3
78.7	FL	Fracture Longitudinal	466	S 3
78.7	FL	Fracture Longitudinal	478	S 3
80.4	FL	Fracture Longitudinal	493	S 3
80.4	FL	Fracture Longitudinal	504	S 3
82.7	FL	Fracture Longitudinal	520	S 3
82.7	FL	Fracture Longitudinal	532	S 3
88.5	FL	Fracture Longitudinal	555	S 3
90.4	FS	Fracture Spiral	570	S 3
92.7	FL	Fracture Longitudinal	586	S 3
94.5	FC	Fracture Circumferential	602	S 2
98.4	FL	Fracture Longitudinal	621	S 3
99.9	TF	Tap Factory	635	NA
102.6	LFB	Lining Failure Blistered	652	S 3
110.4	RFJ	Roots Fine Joint	679	M 1
110.4	FL	Fracture Longitudinal	691	S 3
110.4	FL	Fracture Longitudinal	702	S 3
110.4	FL	Fracture Longitudinal	713	S 3
112.1	FL	Fracture Longitudinal	728	S 3
112.1	FL	Fracture Longitudinal	739	S 3
114.2	RFJ	Roots Fine Joint	755	M 1
114.2	FL	Fracture Longitudinal	766	S 3
114.2	FL	Fracture Longitudinal	777	S 3
114.2	FL	Fracture Longitudinal	788	S 3
114.2	FL	Fracture Longitudinal	799	S 3
114.5	FL	Fracture Longitudinal	811	S 3
115.8	TF	Tap Factory	825	NA
116.5	FM	Fracture Multiple	838	S 4
118.4	FL	Fracture Longitudinal	853	S 3
120.6	FS	Fracture Spiral	869	S 3
122.6	FL	Fracture Longitudinal	885	S 3
122.6	FS	Fracture Spiral	896	S 3
124.1	RFJ	Roots Fine Joint	911	M 1
124.3	FS	Fracture Spiral	923	S 3
125.8	RFJ	Roots Fine Joint	937	M 1
128.1	RFJ	Roots Fine Joint	953	M 1

128.5	FL	Fracture Longitudinal	965	S 3
130.2	FM	Fracture Multiple	980	S 4
131.9	RFJ	Roots Fine Joint	995	M 1
132.4	FL	Fracture Longitudinal	1007	S 3
132.4	FS	Fracture Spiral	1018	S 3
134.0	FM	Fracture Multiple	1033	S 4
134.0	RFJ	Roots Fine Joint	1044	M 1
136.1	RFJ	Roots Fine Joint	1060	M 1
136.1	FL	Fracture Longitudinal	1071	S 3
137.7	RFJ	Roots Fine Joint	1086	M 1
138.6	FS	Fracture Spiral	1099	S 3
138.6	FL	Fracture Longitudinal	1111	S 3
140.6	FL	Fracture Longitudinal	1127	S 3
142.1	RFJ	Roots Fine Joint	1142	M 1
142.1	FL	Fracture Longitudinal	1153	S 3
142.1	FL	Fracture Longitudinal	1164	S 3
146.3	FM	Fracture Multiple	1184	S 4
146.3	RFJ	Roots Fine Joint	1195	M 1
148.2	FM	Fracture Multiple	1210	S 4
150.1	RFJ	Roots Fine Joint	1225	M 1
153.9	RFJ	Roots Fine Joint	1244	M 1
154.6	FL	Fracture Longitudinal	1257	S 3
154.6	FL	Fracture Longitudinal	1269	S 3
154.6	FL	Fracture Longitudinal	1280	S 3
156.4	RFJ	Roots Fine Joint	1295	M 1
156.4	FM	Fracture Multiple	1306	S 4
158.2	RFJ	Roots Fine Joint	1321	M 1
158.2	FM	Fracture Multiple	1332	S 4
160.3	RFJ	Roots Fine Joint	1348	M 1
160.4	FL	Fracture Longitudinal	1360	S 3
160.4	FL	Fracture Longitudinal	1371	S 3
1// 160.4	FL	Fracture Longitudinal	1382	S 3
162.6	FS	Fracture Spiral	1398	S 3
164.6	FL	Fracture Longitudinal	1414	S 3
164.6	FL	Fracture Longitudinal	1425	S 3
164.6	FL	Fracture Longitudinal	1436	S 3
166.7	FL	Fracture Longitudinal	1452	S 3
166.7	FL	Fracture Longitudinal	1463	S 3
166.7	FL	Fracture Longitudinal	1475	S 3
1 168.4	RFJ	Roots Fine Joint	1490	M 1
168.4	FM	Fracture Multiple	1501	S 4
170.4	TF	Tap Factory	1516	NA

1111				
170.4	FL	Fracture Longitudinal	1528	S 3
170.4	FL	Fracture Longitudinal	1539	S 3
172.4	FM	Fracture Multiple	1554	S 4
176.2	RFJ	Roots Fine Joint	1573	M 1
176.2	FM	Fracture Multiple	1584	S 4
178.3	RFJ	Roots Fine Joint	1600	M 1
178.3	TF	Tap Factory	1611	NA
182.6	FS	Fracture Spiral	1631	S 3
184.5	FS	Fracture Spiral	1647	S 3
184.5	FS	Fracture Spiral	1658	S 3
184.5	RFJ	Roots Fine Joint	1669	M 1
188.5	FM	Fracture Multiple	1688	S 4
192.6	FS	Fracture Spiral	1708	S 3
192.6	FS	Fracture Spiral	1719	S 3
194.7	FM	Fracture Multiple	1735	S 4
196.7	FS	Fracture Spiral	1750	S 3
196.7	FL	Fracture Longitudinal	1762	S 3
196.7	FL	Fracture Longitudinal	1773	S 3
196.9	RFJ	Roots Fine Joint	1785	M 1
200.7	FC	Fracture Circumferential	1804	S 2
202.7	FL	Fracture Longitudinal	1820	S 3
204.5	FC	Fracture Circumferential	1835	S 2
206.4	FC	Fracture Circumferential	1850	S 2
208.6	FM	Fracture Multiple	1867	S 4
210.9	FL	Fracture Longitudinal	1883	S 3
210.9	FL	Fracture Longitudinal	1894	S 3
216.7	FM	Fracture Multiple	1917	S 4
225.6	AMH	Manhole	1947	NA

Thursday, November 16, 2023

M(804)056



Code: AMH
Description: Manhole

Distance (ft): .0
Structural Grade: 0
O&M Grade: 0

Clock To: 1st Value: 2nd Value: Value Percent: Continuous Index:

Clock Start/From:

Within 8" of Joint:

Remarks: M-803-046

NO



Code: MWL
Description: Water Level

Distance (ft): .0
Structural Grade: 0
O&M Grade: 0
Clock Start/From:

Clock To: 1st Value: 2nd Value:

Value Percent: 5.000

Continuous Index:

Within 8" of Joint: NO



Description: Fracture Spiral

Distance (ft): 7.3
Structural Grade: 3
O&M Grade: 0
Clock Start/From: 3
Clock To: 4
1st Value:

2nd Value: Value Percent: Continuous Index: Within 8" of Joint:

Remarks:

Code: RFJ

Description: Roots Fine Joint




Distance (ft): 9.9
Structural Grade: 0
O&M Grade: 1

Clock Start/From: 4

Clock To:
1st Value:
2nd Value:
Value Percent:
Continuous Index:

Within 8" of Joint: YES



Code: FC

Description: Fracture Circumferential

Distance (ft): 9.9
Structural Grade: 2
O&M Grade: 0
Clock Start/From: 11
Clock To: 1
1st Value:
2nd Value:
Value Percent:
Continuous Index:


Within 8" of Joint:

Remarks:

Code: FM

Description: Fracture Multiple

YES



Distance (ft): 12.5
Structural Grade: 4

O&M Grade: 0

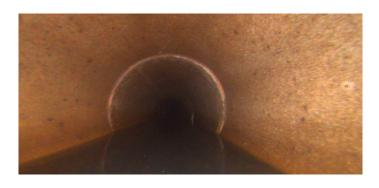
Clock Start/From: 8

Clock To: 3

1st Value:

2nd Value: Value Percent: Continuous Index:

Continuous Index: **S01** Within 8" of Joint: **YES** 



Code: RFJ

Description: Roots Fine Joint

Distance (ft): 32.1
Structural Grade: 0

O&M Grade: 1

Clock Start/From: 3

Clock To: 4

1st Value: 2nd Value:

Value Percent: Continuous Index:

Within 8" of Joint:

Remarks:

YES

YES



Code: FM

Description: Fracture Multiple

Distance (ft): 41.1
Structural Grade: 4

O&M Grade: 0

Clock Start/From: 8

Clock To: 3

1st Value:
2nd Value:
Value Percent:
Continuous Index: F01

Within 8" of Joint:



Description: Fracture Multiple

Distance (ft): 46.8
Structural Grade: 4

O&M Grade: 0

Clock Start/From: 8

Clock To: 4


1st Value: 2nd Value: Value Percent:

Continuous Index:

Within 8" of Joint:

Remarks:

YES

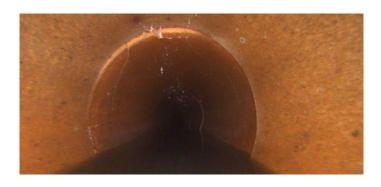


Code: FC

Description: Fracture Circumferential

Distance (ft): 48.6
Structural Grade: 2
O&M Grade: 0
Clock Start/From: 12
Clock To: 3
1st Value:
2nd Value:
Value Percent:
Continuous Index:

Within 8" of Joint: YES



Description: Fracture Multiple

Distance (ft): 50.4
Structural Grade: 4

O&M Grade: 0

Clock Start/From: 9

Clock To: 3

1st Value:
2nd Value:
Value Percent:
Continuous Index:


Within Of of laint.

Within 8" of Joint:

Remarks:

YES

YES



Code: FM

Description: Fracture Multiple

Distance (ft): 54.3
Structural Grade: 4

O&M Grade: 0


Clock Start/From: 8

Clock To: 4

1st Value: 2

2nd Value: Value Percent: Continuous Index:

Within 8" of Joint:



Description: Fracture Multiple

Distance (ft): 56.7
Structural Grade: 4

O&M Grade: 0

Clock Start/From: 8

Clock To: 2

1st Value:
2nd Value:
Value Percent:
Continuous Index:

Within 8" of Joint:

Remarks:

YES



Code: **TF** 

Description: Tap Factory

Distance (ft): 57.9
Structural Grade: 0


O&M Grade: 0

Clock Start/From: 10

Clock To:

1st Value: **4.000** 

2nd Value: Value Percent: Continuous Index: Within 8" of Joint:



Description: Fracture Spiral

Distance (ft): 58.5
Structural Grade: 3
O&M Grade: 0
Clock Start/From: 9
Clock To: 10

2nd Value: Value Percent: Continuous Index:

Within 8" of Joint:

Remarks:

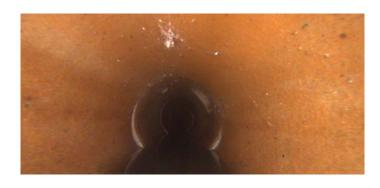
YES



Code: FM

Description: Fracture Multiple

Distance (ft): 60.7 Structural Grade: 4 O&M Grade: 0 Clock Start/From: 9 3 Clock To: 1st Value: 2nd Value: Value Percent: Continuous Index: Within 8" of Joint: YES



Code: **TF** 

Description: Tap Factory

Distance (ft): 61.6
Structural Grade: 0
O&M Grade: 0
Clock Start/From: 2

Clock To:

1st Value:

4.000

2nd Value: Value Percent: Continuous Index: Within 8" of Joint:

Remarks:

Code: **TF** 

Description: Tap Factory

4.000



Distance (ft): 62.2
Structural Grade: 0


O&M Grade: 0

Clock Start/From: 2

Clock To:

1st Value: 2nd Value:

Value Percent:
Continuous Index:
Within 8" of Joint:



Code: FC

Description: Fracture Circumferential

Distance (ft): 62.5
Structural Grade: 2
O&M Grade: 0
Clock Start/From: 8
Clock To: 4
1st Value:
2nd Value:
Value Percent:

Continuous Index:

Within 8" of Joint:

Remarks:

YES




Code: RFJ

Description: Roots Fine Joint

Distance (ft): 64.4
Structural Grade: 0
O&M Grade: 1
Clock Start/From: 4
Clock To: 5
1st Value:
2nd Value:
Value Percent:
Continuous Index:

Within 8" of Joint: YES



Description: Fracture Multiple


Distance (ft): 64.4
Structural Grade: 4
O&M Grade: 0
Clock Start/From: 8
Clock To: 9
1st Value:
2nd Value:
Value Percent:
Continuous Index:

Within 8" of Joint:

Remarks:

YES

YES



Code: FS

Description: Fracture Spiral

Distance (ft): 68.4
Structural Grade: 3
O&M Grade: 0
Clock Start/From: 8
Clock To: 2
1st Value:
2nd Value:
Value Percent:
Continuous Index:

Within 8" of Joint:



Description: Fracture Longitudinal

Distance (ft): 70.7
Structural Grade: 3
O&M Grade: 0
Clock Start/From: 4

Clock To: 1st Value: 2nd Value: Value Percent: Continuous Index:

Within 8" of Joint:

Remarks:

YES



Code: FM

Description: Fracture Multiple

Distance (ft): 70.9
Structural Grade: 4

O&M Grade: 0
Clock Start/From: 9


Clock To: 11

1st Value:
2nd Value:
Value Percent:

Continuous Index: Within 8" of Joint:

Remarks:

YES



Description: Fracture Spiral

 Distance (ft):
 74.6

 Structural Grade:
 3

 O&M Grade:
 0

 Clock Start/From:
 8

 Clock To:
 10

1st Value: 2nd Value: Value Percent: Continuous Index:

Within 8" of Joint:

Remarks:

YES



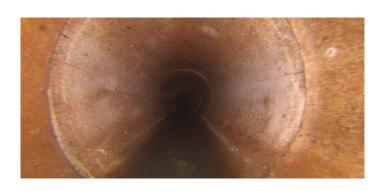
Code: FL

Description: Fracture Longitudinal

Distance (ft): 78.7
Structural Grade: 3
O&M Grade: 0
Clock Start/From: 9
Clock To:
1st Value:

2nd Value: Value Percent: Continuous Index:

Within 8" of Joint: YES



Description: Fracture Longitudinal

Distance (ft): 78.7
Structural Grade: 3
O&M Grade: 0
Clock Start/From: 3

Clock To:
1st Value:
2nd Value:
Value Percent:
Continuous Index:

Within 8" of Joint:

Remarks:

YES



Code: FL

Description: Fracture Longitudinal

Distance (ft): 78.7
Structural Grade: 3
O&M Grade: 0
Clock Start/From: 12
Clock To:

1st Value: 2nd Value: Value Percent: Continuous Index:

Within 8" of Joint: YES



Description: Fracture Longitudinal

Distance (ft): 80.4
Structural Grade: 3

O&M Grade: 0

Clock Start/From: 12

Clock To: 1st Value: 2nd Value: Value Percent: Continuous Index:

Within 8" of Joint:

Remarks:

YES



Code: FL

Description: Fracture Longitudinal

YES

Distance (ft): 80.4
Structural Grade: 3
O&M Grade: 0
Clock Start/From: 9
Clock To:
1st Value:
2nd Value:

Value Percent: Continuous Index:

Within 8" of Joint:



Description: Fracture Longitudinal

Distance (ft): 82.7
Structural Grade: 3
O&M Grade: 0
Clock Start/From: 12

Clock To: 1st Value: 2nd Value: Value Percent: Continuous Index:

Within 8" of Joint:

Remarks:

YES



Code: FL


Description: Fracture Longitudinal

YES

Distance (ft): 82.7
Structural Grade: 3
O&M Grade: 0
Clock Start/From: 3
Clock To:
1st Value:
2nd Value:

Value Percent: Continuous Index:

Within 8" of Joint:



Description: Fracture Longitudinal

Distance (ft): 88.5
Structural Grade: 3
O&M Grade: 0
Clock Start/From: 9


Clock To:
1st Value:
2nd Value:
Value Percent:
Continuous Index:

Within 8" of Joint:

Remarks:

YES

YES



Code: FS

Description: Fracture Spiral

Distance (ft): 90.4
Structural Grade: 3
O&M Grade: 0
Clock Start/From: 9
Clock To: 12
1st Value:
2nd Value:
Value Percent:
Continuous Index:

Remarks:

Within 8" of Joint:

Thursday, November 16, 2023



Description: Fracture Longitudinal

Distance (ft): 92.7
Structural Grade: 3
O&M Grade: 0
Clock Start/From: 3

Clock To:
1st Value:
2nd Value:
Value Percent:
Continuous Index:

Within 8" of Joint:

Remarks:

YES




Code: FC

Description: Fracture Circumferential

Distance (ft): 94.5
Structural Grade: 2
O&M Grade: 0
Clock Start/From: 9
Clock To: 4
1st Value:
2nd Value:
Value Percent:
Continuous Index:

Within 8" of Joint: YES



Description: Fracture Longitudinal


Distance (ft): 98.4
Structural Grade: 3
O&M Grade: 0
Clock Start/From: 9

Clock To: 1st Value: 2nd Value: Value Percent: Continuous Index:

Within 8" of Joint:

Remarks:

YES



Code: **TF** 

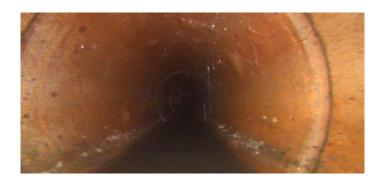
Description: Tap Factory

Distance (ft): 99.9
Structural Grade: 0
O&M Grade: 0
Clock Start/From: 10

Clock To:

1st Value: **4.000** 

2nd Value: Value Percent: Continuous Index: Within 8" of Joint:



Code: LFB

Description: Lining Failure Blistered

Distance (ft): 102.6
Structural Grade: 3
O&M Grade: 0
Clock Start/From: 7
Clock To: 5

Clock To:
1st Value:
2nd Value:
Value Percent:
Continuous Index:
Within 8" of Joint:

Remarks:




Distance (ft): 110.4
Structural Grade: 0
O&M Grade: 1
Clock Start/From: 4
Clock To: 5
1st Value:
2nd Value:
Value Percent:

Continuous Index: Within 8" of Joint:

thin 8" of Joint: YES





Description: Fracture Longitudinal


Distance (ft): 110.4
Structural Grade: 3
O&M Grade: 0
Clock Start/From: 10

Clock To: 1st Value: 2nd Value: Value Percent: Continuous Index:

Within 8" of Joint:

Remarks:

YES



Code: FL

Description: Fracture Longitudinal

Distance (ft): 110.4
Structural Grade: 3
O&M Grade: 0
Clock Start/From: 12
Clock To:

Clock To: 1st Value: 2nd Value: Value Percent: Continuous Index:

Within 8" of Joint: YES



Description: Fracture Longitudinal


Distance (ft): 110.4
Structural Grade: 3
O&M Grade: 0
Clock Start/From: 2

Clock To:
1st Value:
2nd Value:
Value Percent:
Continuous Index:

Within 8" of Joint:

Remarks:

YES




Code: FL

Description: Fracture Longitudinal

Distance (ft): 112.1
Structural Grade: 3
O&M Grade: 0
Clock Start/From: 9
Clock To:
1st Value:

2nd Value: Value Percent: Continuous Index:

Within 8" of Joint: YES



Description: Fracture Longitudinal

Distance (ft): 112.1
Structural Grade: 3
O&M Grade: 0
Clock Start/From: 3

Clock To:
1st Value:
2nd Value:
Value Percent:
Continuous Index:

Within 8" of Joint:

Remarks:

YES



Code: RFJ

Description: Roots Fine Joint

Distance (ft): 114.2
Structural Grade: 0
O&M Grade: 1
Clock Start/From: 7
Clock To: 8
1st Value:
2nd Value:
Value Percent:
Continuous Index:

Remarks:

Within 8" of Joint:



Description: Fracture Longitudinal

Distance (ft): 114.2
Structural Grade: 3
O&M Grade: 0
Clock Start/From: 8

Clock To:
1st Value:
2nd Value:
Value Percent:
Continuous Index:

Within 8" of Joint:

Remarks:

YES



Code: FL

Description: Fracture Longitudinal

Distance (ft): 114.2
Structural Grade: 3
O&M Grade: 0
Clock Start/From: 10
Clock To:

Clock To: 1st Value: 2nd Value: Value Percent: Continuous Index:

Within 8" of Joint: YES



Description: Fracture Longitudinal


Distance (ft): 114.2
Structural Grade: 3
O&M Grade: 0
Clock Start/From: 11

Clock To:
1st Value:
2nd Value:
Value Percent:
Continuous Index:

Within 8" of Joint:

Remarks:

YES




Code: FL

Description: Fracture Longitudinal

Distance (ft): 114.2
Structural Grade: 3
O&M Grade: 0
Clock Start/From: 12
Clock To:

Clock To:
1st Value:
2nd Value:
Value Percent:
Continuous Index:

Within 8" of Joint: YES



Description: **Fracture Longitudinal** 

Distance (ft): 114.5 Structural Grade: 3 0 O&M Grade: Clock Start/From: 2

Clock To: 1st Value: 2nd Value: Value Percent: Continuous Index:

Within 8" of Joint:

Remarks:

YES



Code: TF

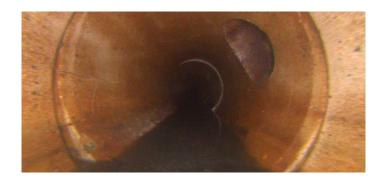
Description: **Tap Factory** 

Distance (ft): 115.8 Structural Grade: 0 O&M Grade: 0 Clock Start/From: 2

Clock To:

4.000 1st Value:

2nd Value: Value Percent: Continuous Index: Within 8" of Joint:



Description: Fracture Multiple

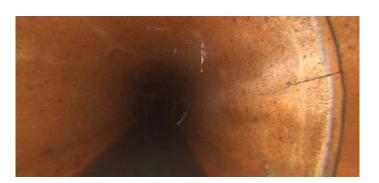
Distance (ft): 116.5
Structural Grade: 4
O&M Grade: 0
Clock Start/From: 8
Clock To: 3

1st Value: 2nd Value: Value Percent: Continuous Index:

Within 8" of Joint:

Remarks:

YES




Code: FL

Description: Fracture Longitudinal

Distance (ft): 118.4
Structural Grade: 3
O&M Grade: 0
Clock Start/From: 3
Clock To:
1st Value:

2nd Value: Value Percent: Continuous Index:

Within 8" of Joint: YES



Description: Fracture Spiral

Distance (ft): 120.6
Structural Grade: 3
O&M Grade: 0
Clock Start/From: 2
Clock To: 4

1st Value: 2nd Value: Value Percent: Continuous Index:

Within 8" of Joint:

Remarks:

YES



Code: FL

Description: Fracture Longitudinal

Distance (ft): 122.6
Structural Grade: 3
O&M Grade: 0
Clock Start/From: 9
Clock To:

1st Value: 2nd Value: Value Percent: Continuous Index:

Within 8" of Joint: YES



Description: Fracture Spiral

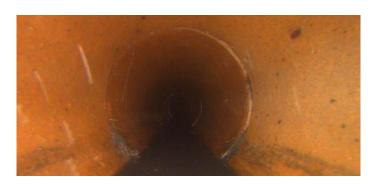
Distance (ft): 122.6
Structural Grade: 3
O&M Grade: 0
Clock Start/From: 2
Clock To: 3
1st Value:
2nd Value:
Value Percent:
Continuous Index:

Within 8" of Joint:

Remarks:

Remarks:


YES



Code: RFJ

Description: Roots Fine Joint

Distance (ft): 124.1 Structural Grade: 0 O&M Grade: 1 Clock Start/From: 7 5 Clock To: 1st Value: 2nd Value: Value Percent: Continuous Index: Within 8" of Joint: YES



Description: Fracture Spiral

Distance (ft): 124.3
Structural Grade: 3
O&M Grade: 0
Clock Start/From: 9
Clock To: 4
1st Value: 2nd Value:

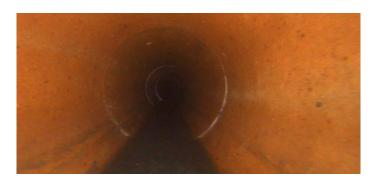
Value Percent: Continuous Index:

Within 8" of Joint:

Remarks:

YES

YES



Code: RFJ

Description: Roots Fine Joint

Distance (ft): 125.8
Structural Grade: 0
O&M Grade: 1
Clock Start/From: 7
Clock To: 5
1st Value:
2nd Value:
Value Percent:
Continuous Index:

Remarks:

Within 8" of Joint:



Code: RFJ

Description: Roots Fine Joint

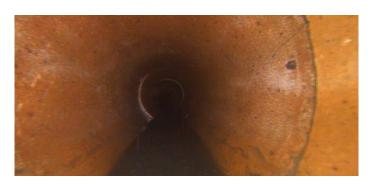
Distance (ft): 128.1
Structural Grade: 0
O&M Grade: 1
Clock Start/From: 4

Clock To:
1st Value:
2nd Value:
Value Percent:
Continuous Index:

Within 8" of Joint:

Remarks:

YES



Code: FL

Description: Fracture Longitudinal

Distance (ft): 128.5
Structural Grade: 3
O&M Grade: 0
Clock Start/From: 2
Clock To:
1st Value:
2nd Value:

Value Percent: Continuous Index:

Within 8" of Joint: YES



Description: Fracture Multiple

Distance (ft): 130.2
Structural Grade: 4

O&M Grade: 0
Clock Start/From: 7

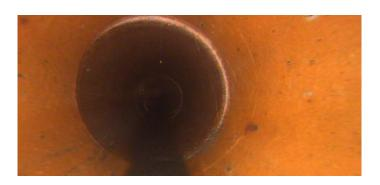
Clock To: 5

1st Value:
2nd Value:
Value Percent:
Continuous Index:

Within 8" of Joint:

Remarks:

YES



Code: RFJ

Description: Roots Fine Joint

Distance (ft): 131.9 Structural Grade: 0 O&M Grade: 1 Clock Start/From: 4 5 Clock To: 1st Value: 2nd Value: Value Percent: Continuous Index: Within 8" of Joint: YES



Description: Fracture Longitudinal

Distance (ft): 132.4
Structural Grade: 3
O&M Grade: 0
Clock Start/From: 9

Clock To: 1st Value: 2nd Value: Value Percent: Continuous Index:

Within 8" of Joint:

Remarks:

YES



Code: FS

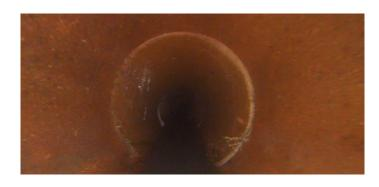
Description: Fracture Spiral

Distance (ft): 132.4
Structural Grade: 3
O&M Grade: 0
Clock Start/From: 1
Clock To: 4
1st Value:
2nd Value:
Value Percent:
Continuous Index:

Remarks:

Within 8" of Joint:

YES



Code: FM

Description: Fracture Multiple

Distance (ft): 134.0
Structural Grade: 4

O&M Grade: 0
Clock Start/From: 7

Clock To: 5

1st Value: 2nd Value: Value Percent:

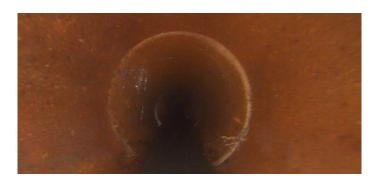
Continuous Index:

Within 8" of Joint:

Remarks:

Remarks:


YES



Code: RFJ

Description: Roots Fine Joint

Distance (ft): 134.0 Structural Grade: 0 O&M Grade: 1 Clock Start/From: 7 5 Clock To: 1st Value: 2nd Value: Value Percent: Continuous Index: Within 8" of Joint: YES



Code: RFJ

Description: Roots Fine Joint

Distance (ft): 136.1
Structural Grade: 0
O&M Grade: 1
Clock Start/From: 3
Clock To: 5

1st Value: 2nd Value: Value Percent: Continuous Index:

Within 8" of Joint:

Remarks:

YES



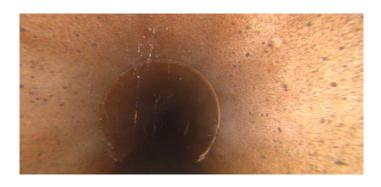
Code: FL

Description: Fracture Longitudinal

Distance (ft): 136.1
Structural Grade: 3
O&M Grade: 0
Clock Start/From: 9
Clock To:

Clock To: 1st Value: 2nd Value: Value Percent: Continuous Index:

Within 8" of Joint: YES



Code: RFJ

Description: Roots Fine Joint


Distance (ft): 137.7
Structural Grade: 0
O&M Grade: 1
Clock Start/From: 7
Clock To: 5
1st Value:

1st Value: 2nd Value: Value Percent: Continuous Index:

Within 8" of Joint:

Remarks:

YES



Code: FS


Description: Fracture Spiral

Distance (ft): 138.6
Structural Grade: 3
O&M Grade: 0
Clock Start/From: 2
Clock To: 3
1st Value:
2nd Value:
Value Percent:
Continuous Index:

Remarks:

Within 8" of Joint:

YES



Description: Fracture Longitudinal


Distance (ft): 138.6
Structural Grade: 3
O&M Grade: 0
Clock Start/From: 9

Clock To:
1st Value:
2nd Value:
Value Percent:
Continuous Index:

Within 8" of Joint:

Remarks:

YES



Code: FL

Description: Fracture Longitudinal

Distance (ft): 140.6
Structural Grade: 3
O&M Grade: 0
Clock Start/From: 11

Clock To:
1st Value:
2nd Value:
Value Percent:
Continuous Index:

Within 8" of Joint: YES



Code: RFJ

Description: Roots Fine Joint

Distance (ft): 142.1
Structural Grade: 0
O&M Grade: 1
Clock Start/From: 3
Clock To: 4

1st Value: 2nd Value: Value Percent: Continuous Index:

Within 8" of Joint:

Remarks:

YES



Code: FL

Description: Fracture Longitudinal

Distance (ft): 142.1
Structural Grade: 3
O&M Grade: 0
Clock Start/From: 12

Clock To:
1st Value:
2nd Value:
Value Percent:
Continuous Index:

Within 8" of Joint: YES



Description: Fracture Longitudinal

Distance (ft): 142.1
Structural Grade: 3
O&M Grade: 0
Clock Start/From: 9


Clock To: 1st Value: 2nd Value: Value Percent: Continuous Index:

Within 8" of Joint:

Remarks:

YES

YES



Code: FM

Description: Fracture Multiple

Distance (ft): 146.3
Structural Grade: 4


O&M Grade: 0

Clock Start/From: 9

Clock To: 4

1st Value:
2nd Value:
Value Percent:
Continuous Index:

Within 8" of Joint:



Code: RFJ

Description: Roots Fine Joint


Distance (ft): 146.3
Structural Grade: 0
O&M Grade: 1
Clock Start/From: 7
Clock To: 5
1st Value:

2nd Value: Value Percent: Continuous Index:

Within 8" of Joint:

Remarks:

YES



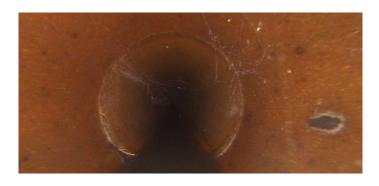
Code: FM

Description: Fracture Multiple

Distance (ft): 148.2
Structural Grade: 4

O&M Grade: 0
Clock Start/From: 8
Clock To: 12
1st Value:
2nd Value:
Value Percent:
Continuous Index:

Within 8" of Joint: YES



Code: RFJ

Description: **Roots Fine Joint** 

Distance (ft): 150.1 Structural Grade: 0 O&M Grade: 1 Clock Start/From: 7 Clock To: 5 1st Value:

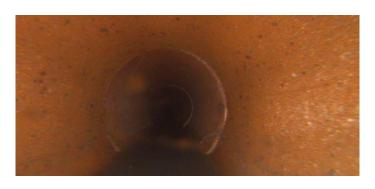
2nd Value: Value Percent: Continuous Index:

Within 8" of Joint:

Remarks:

YES

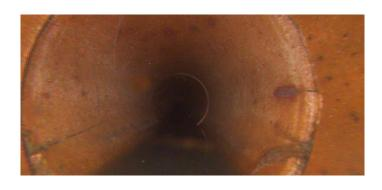
YES



RFJ Code:

Description: **Roots Fine Joint** 

Distance (ft): 153.9 Structural Grade: 0 O&M Grade: 1 Clock Start/From: 7 5 Clock To: 1st Value: 2nd Value: Value Percent: Continuous Index: Within 8" of Joint:



Description: Fracture Longitudinal

Distance (ft): 154.6
Structural Grade: 3
O&M Grade: 0
Clock Start/From: 8

Clock To:
1st Value:
2nd Value:
Value Percent:
Continuous Index:

Within 8" of Joint:

Remarks:

YES



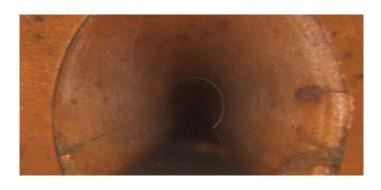
Code: FL

Description: Fracture Longitudinal

Distance (ft): 154.6
Structural Grade: 3
O&M Grade: 0
Clock Start/From: 11
Clock To:

Clock To: 1st Value: 2nd Value: Value Percent: Continuous Index:

Within 8" of Joint: YES



Description: Fracture Longitudinal

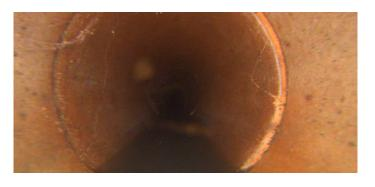
Distance (ft): 154.6
Structural Grade: 3
O&M Grade: 0
Clock Start/From: 3

Clock To:
1st Value:
2nd Value:
Value Percent:
Continuous Index:

Within 8" of Joint:

Remarks:

YES



Code: RFJ

Description: Roots Fine Joint

Distance (ft): 156.4
Structural Grade: 0

O&M Grade: 1

Clock Start/From: 7

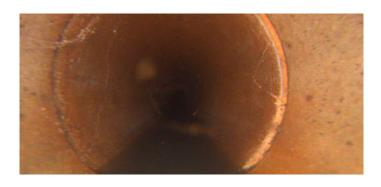
Clock To: 5

1st Value: 2

2nd Value: Value Percent: Continuous Index:

Remarks:

Within 8" of Joint:



Code: FΜ


Description: **Fracture Multiple** 

Distance (ft): 156.4 Structural Grade: 4 O&M Grade: 0 Clock Start/From: 8 Clock To: 3 1st Value: 2nd Value: Value Percent:

Continuous Index: Within 8" of Joint:

Remarks:

YES




RFJ Code:

Description: **Roots Fine Joint** 

Distance (ft): 158.2 Structural Grade: 0 O&M Grade: 1 Clock Start/From: 7 5 Clock To: 1st Value: 2nd Value: Value Percent: Continuous Index: Within 8" of Joint:

Remarks:

YES



Code: FM

Description: Fracture Multiple

Distance (ft): 158.2
Structural Grade: 4

O&M Grade: 0
Clock Start/From: 7

Clock To: 5

1st Value:
2nd Value:
Value Percent:
Continuous Index:

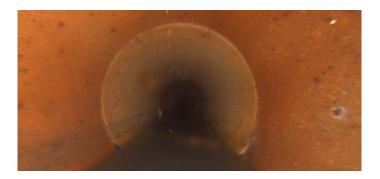
Within 8" of Joint:

Remarks:

YES

Code: RFJ

Description: Roots Fine Joint

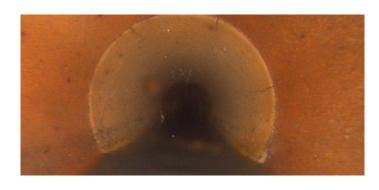


Distance (ft): 160.3
Structural Grade: 0
O&M Grade: 1

Clock Start/From: 3
Clock To: 4

1st Value: 2nd Value: Value Percent: Continuous Index:

Within 8" of Joint: YES



Description: Fracture Longitudinal

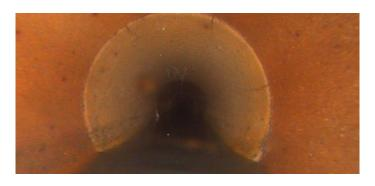
Distance (ft): 160.4
Structural Grade: 3
O&M Grade: 0
Clock Start/From: 3

Clock To: 1st Value: 2nd Value: Value Percent: Continuous Index:

Within 8" of Joint:

Remarks:

YES




Code: FL

Description: Fracture Longitudinal

Distance (ft): 160.4
Structural Grade: 3
O&M Grade: 0
Clock Start/From: 12

Clock To: 1st Value: 2nd Value: Value Percent: Continuous Index:

Within 8" of Joint: YES



Description: Fracture Longitudinal

Distance (ft): 160.4
Structural Grade: 3
O&M Grade: 0
Clock Start/From: 11

Clock To: 1st Value: 2nd Value: Value Percent: Continuous Index:

Within 8" of Joint:

Remarks:

YES

YES



Code: FS

Description: Fracture Spiral

Distance (ft): 162.6
Structural Grade: 3
O&M Grade: 0
Clock Start/From: 9
Clock To: 11
1st Value:
2nd Value:
Value Percent:

Within 8" of Joint:

Continuous Index:



Description: Fracture Longitudinal

Distance (ft): 164.6
Structural Grade: 3
O&M Grade: 0
Clock Start/From: 2

Clock To:
1st Value:
2nd Value:
Value Percent:
Continuous Index:

Within 8" of Joint:

Remarks:

YES



Code: FL

Description: Fracture Longitudinal

Distance (ft): 164.6
Structural Grade: 3
O&M Grade: 0
Clock Start/From: 4
Clock To:
1st Value:

Value Percent: Continuous Index:

Within 8" of Joint: YES

Remarks:

2nd Value:



Description: Fracture Longitudinal


Distance (ft): 164.6
Structural Grade: 3
O&M Grade: 0
Clock Start/From: 10

Clock To:
1st Value:
2nd Value:
Value Percent:
Continuous Index:

Within 8" of Joint:

Remarks:

YES




Code: FL

Description: Fracture Longitudinal

Distance (ft): 166.7
Structural Grade: 3
O&M Grade: 0
Clock Start/From: 1
Clock To:
1st Value:

2nd Value: Value Percent: Continuous Index:

Within 8" of Joint: YES



Description: Fracture Longitudinal

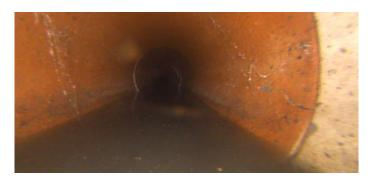
Distance (ft): 166.7
Structural Grade: 3
O&M Grade: 0
Clock Start/From: 11

Clock To:
1st Value:
2nd Value:
Value Percent:
Continuous Index:

Within 8" of Joint:

Remarks:

YES




Code: FL

Description: Fracture Longitudinal

Distance (ft): 166.7
Structural Grade: 3
O&M Grade: 0
Clock Start/From: 4
Clock To:
1st Value:

2nd Value: Value Percent: Continuous Index:

Within 8" of Joint: YES



Code: RFJ

Description: Roots Fine Joint


Distance (ft): 168.4
Structural Grade: 0
O&M Grade: 1
Clock Start/From: 4

Clock To: 1st Value: 2nd Value: Value Percent: Continuous Index:

Within 8" of Joint:

Remarks:

YES



Code: FM

Description: Fracture Multiple

Distance (ft): 168.4
Structural Grade: 4
O&M Grade: 0
Clock Start/From: 9
Clock To: 4
1st Value:
2nd Value:
Value Percent:
Continuous Index:

Remarks:

Within 8" of Joint:

YES



Code: **TF** 

Description: Tap Factory

Distance (ft): 170.4
Structural Grade: 0
O&M Grade: 0
Clock Start/From: 2

Clock To:

1st Value: **4.000** 

2nd Value: Value Percent: Continuous Index: Within 8" of Joint:

Remarks:



Description: Fracture Longitudinal



Distance (ft): 170.4
Structural Grade: 3
O&M Grade: 0

Clock Start/From: 3

Clock To:
1st Value:
2nd Value:
Value Percent:
Continuous Index:

Within 8" of Joint: YES



Description: Fracture Longitudinal

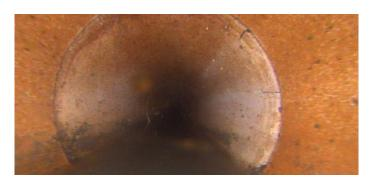
Distance (ft): 170.4
Structural Grade: 3
O&M Grade: 0
Clock Start/From: 10

Clock To: 1st Value: 2nd Value: Value Percent: Continuous Index:

Within 8" of Joint:

Remarks:

YES




Code: FM

Description: Fracture Multiple

Distance (ft): 172.4
Structural Grade: 4
O&M Grade: 0
Clock Start/From: 8
Clock To: 4
1st Value:
2nd Value:
Value Percent:
Continuous Index:

Within 8" of Joint: YES



Code: RFJ

Description: **Roots Fine Joint** 

Distance (ft): 176.2 Structural Grade: 0 O&M Grade: 1 Clock Start/From: 8 Clock To: 4

1st Value: 2nd Value: Value Percent: Continuous Index:

Within 8" of Joint:

Remarks:

YES



Code: FΜ

Description: **Fracture Multiple** 

Distance (ft): 176.2 Structural Grade: 4 O&M Grade: 0 Clock Start/From: 8 Clock To: 4 1st Value: 2nd Value: Value Percent: Continuous Index: Within 8" of Joint:

Remarks:

YES



Code: RFJ

Description: Roots Fine Joint

Distance (ft): 178.3
Structural Grade: 0
O&M Grade: 1
Clock Start/From: 8
Clock To: 4

1st Value: 2nd Value: Value Percent: Continuous Index:

Within 8" of Joint:

Remarks:

YES



Code: **TF** 

Description: Tap Factory

Distance (ft): 178.3
Structural Grade: 0
O&M Grade: 0
Clock Start/From: 10

Clock To:

1st Value: **4.000** 

2nd Value: Value Percent: Continuous Index: Within 8" of Joint:



Code: FS

Description: Fracture Spiral

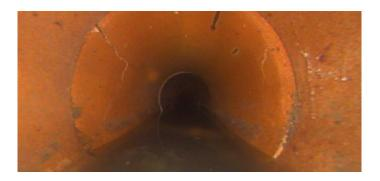
Distance (ft): 182.6
Structural Grade: 3
O&M Grade: 0
Clock Start/From: 9
Clock To: 12

1st Value: 2nd Value: Value Percent: Continuous Index:

Within 8" of Joint:

Remarks:

YES



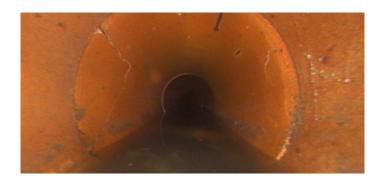
Code: FS

Description: Fracture Spiral

Distance (ft): 184.5
Structural Grade: 3
O&M Grade: 0
Clock Start/From: 7
Clock To: 10
1st Value:
2nd Value:
Value Percent:

Within 8" of Joint: YES

Continuous Index:



Code: FS

Description: Fracture Spiral

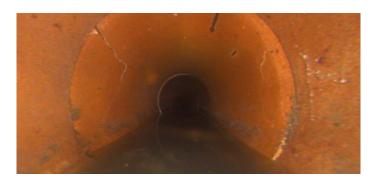
Distance (ft): 184.5
Structural Grade: 3
O&M Grade: 0
Clock Start/From: 2
Clock To: 4
1st Value:

1st Value: 2nd Value: Value Percent: Continuous Index:

Within 8" of Joint:

Remarks:

YES

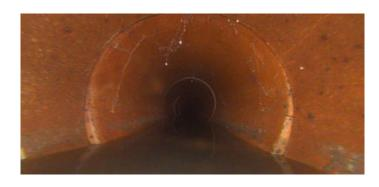


Code: RFJ

Description: Roots Fine Joint

Distance (ft): 184.5
Structural Grade: 0
O&M Grade: 1
Clock Start/From: 7
Clock To: 5
1st Value:
2nd Value:
Value Percent:
Continuous Index:

Within 8" of Joint: YES



Code: FM

Description: Fracture Multiple

Distance (ft): 188.5
Structural Grade: 4
O&M Grade: 0
Clock Start/From: 9
Clock To: 4
1st Value:
2nd Value:
Value Percent:
Continuous Index:

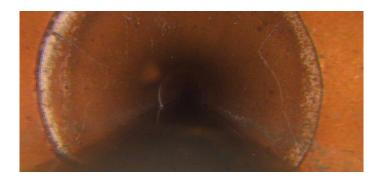
Within 8" of Joint:

Remarks:

Code: FS

Description: Fracture Spiral

YES



Distance (ft): 192.6
Structural Grade: 3

O&M Grade: 0
Clock Start/From: 7
Clock To: 10

1st Value: 2nd Value: Value Percent: Continuous Index:

Within 8" of Joint: YES



Code: FS

Description: Fracture Spiral

Distance (ft): 192.6
Structural Grade: 3
O&M Grade: 0
Clock Start/From: 2
Clock To: 4
1st Value:

1st Value: 2nd Value: Value Percent: Continuous Index:

Within 8" of Joint:

Remarks:

YES

YES



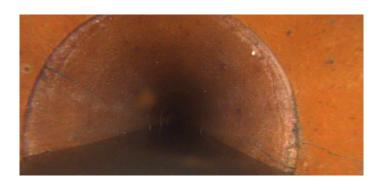
Code: FM

Description: Fracture Multiple

Distance (ft): 194.7
Structural Grade: 4
O&M Grade: 0
Clock Start/From: 12
Clock To: 4
1st Value:
2nd Value:
Value Percent:

Within 8" of Joint:

Continuous Index:



Code: FS

Description: Fracture Spiral

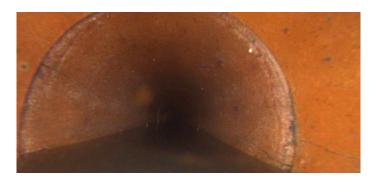
Distance (ft): 196.7
Structural Grade: 3
O&M Grade: 0
Clock Start/From: 8
Clock To: 10

1st Value: 2nd Value: Value Percent: Continuous Index:

Within 8" of Joint:

Remarks:

YES



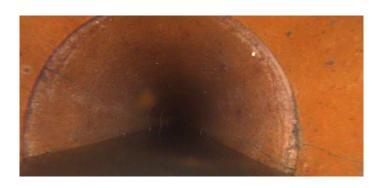
Code: FL

Description: Fracture Longitudinal

Distance (ft): 196.7
Structural Grade: 3
O&M Grade: 0
Clock Start/From: 8
Clock To:
1st Value:

2nd Value: Value Percent: Continuous Index:

Within 8" of Joint: YES



Description: Fracture Longitudinal

Distance (ft): 196.7
Structural Grade: 3
O&M Grade: 0
Clock Start/From: 8

Clock To: 1st Value: 2nd Value: Value Percent: Continuous Index:

Within 8" of Joint:

Remarks:

YES




Code: RFJ

Description: Roots Fine Joint

Distance (ft): 196.9
Structural Grade: 0
O&M Grade: 1
Clock Start/From: 3
Clock To:

1st Value: 2nd Value: Value Percent: Continuous Index:

Within 8" of Joint: YES



Code: FC

Description: Fracture Circumferential


Distance (ft): 200.7
Structural Grade: 2
O&M Grade: 0
Clock Start/From: 1
Clock To: 4

1st Value: 2nd Value: Value Percent: Continuous Index:

Within 8" of Joint:

Remarks:

YES



Code: FL

Description: Fracture Longitudinal

Distance (ft): 202.7
Structural Grade: 3
O&M Grade: 0
Clock Start/From: 11

Clock To:
1st Value:
2nd Value:
Value Percent:
Continuous Index:

Within 8" of Joint: YES



Code: FC

Description: Fracture Circumferential

Distance (ft): 204.5
Structural Grade: 2
O&M Grade: 0
Clock Start/From: 8
Clock To: 4
1st Value:

2nd Value: Value Percent: Continuous Index:

Within 8" of Joint:

Remarks:

YES




Code: FC

Description: Fracture Circumferential

Distance (ft): 206.4
Structural Grade: 2
O&M Grade: 0
Clock Start/From: 12
Clock To: 4
1st Value:
2nd Value:

Value Percent: Continuous Index:

Within 8" of Joint: YES



Code: FM

Description: Fracture Multiple

Distance (ft): 208.6
Structural Grade: 4

O&M Grade: 0

Clock Start/From: 8

Clock To: 4

1st Value:

2nd Value: Value Percent: Continuous Index:

Within 8" of Joint:

Remarks:

YES




Code: FL

Description: Fracture Longitudinal

Distance (ft): 210.9
Structural Grade: 3
O&M Grade: 0
Clock Start/From: 2
Clock To:
1st Value:

2nd Value: Value Percent: Continuous Index:

Within 8" of Joint:



Description: Fracture Longitudinal


Distance (ft): 210.9
Structural Grade: 3
O&M Grade: 0
Clock Start/From: 10

Clock To: 1st Value: 2nd Value: Value Percent: Continuous Index:

Within 8" of Joint:

Remarks:

YES



Code: FM

Description: Fracture Multiple

Distance (ft):

Structural Grade:

O&M Grade:

Clock Start/From:

St Value:

2nd Value:

Value Percent:

Continuous Index:

Within 8" of Joint: YES



Code: AMH
Description: Manhole

Distance (ft): 225.6
Structural Grade: 0
O&M Grade: 0

Clock Start/From:

Clock To: 1st Value: 2nd Value: Value Percent: Continuous Index:

Within 8" of Joint: NO

Remarks: M-804-056