Profile/Photo Observation Report



Date: 04/20/2018 Weather: **PACP 6.0** Coding: Pipe Length (ft): 383.3 Owner: NA Pre Clean: **Not Known** P.O.#: **Byrd Fitzgerald** PSR: P-804-013-014 Surveyor:

Customer: Clean Date: 01/01/1900 Shape: C

Street: E Home Ave Flow Control: Not Controlled

City: Hobart, IN Year Renewed: Location: Other Tape/Media #:

Purpose: Not Known Dia/Height: 12"
Use: Sanitary Material: VCP

Drain Area: NA Lining:

Category: NA

Comment:

Location Details: Direction of Survey: Upstream

US MH: M-804-014 DS MH: M-804-013 Total Length Surveyed (ft): 250.0

2.10 86.00 O&M Index: O&M Quick: O&M Rating: 2.94 3B21 53.00 Structural Quick: Structural Rating: Structural Index: 2.36 139.00 Overall Index: Overall Quick: Overall Rating:

	Position	Code	Observation	Video (sec)	Grade
л (804- 013	3				
	.0	AMH	Manhole	10	NA
H-//	.0	MWL	Water Level	21	NA
	7.9	DSZ(S01)	Deposits Settled Other	48	M 2
/,	16.6	MWL	Water Level	77	NA
,	48.1	MCU	Camera Underwater	151	M 4
	53.6	DSZ(F01)	Deposits Settled Other	174	M 2
	53.6	MWL	Water Level	185	NA
	58.4	TFC	Tap Factory Capped	207	NA
	62.1	TFC	Tap Factory Capped	227	NA
	71.2	TBI	Tap Break-in Intruding	258	M 2
	75.6	ТВ	Tap Break-in	279	NA
	75.6	DAGS	Deposits Attached Grease	290	M 2
	81.7	MGO	General Observation	315	NA
	89.7	MGO	General Observation	345	NA
	105.0	TFC	Tap Factory Capped	390	NA
	108.0	TF	Tap Factory	410	NA
	117.3	CL	Crack Longitudinal	442	S 2
	117.3	DSZ	Deposits Settled Other	454	M 3
	125.1	ТВ	Tap Break-in	482	NA

Tuesday, December 8, 2020

130.6	ТВ	Tap Break-in	507	NA
135.2	LD	Alignment Down	528	M 1
135.2	DSZ(S02)	Deposits Settled Other	539	M 2
159.9	TFC	Tap Factory Capped	601	NA
159.9	RPP	Repair Patch	614	NA
160.7	CM	Crack Multiple	627	S 3
163.3	TFC	Tap Factory Capped	645	NA
172.5	CM(S03)	Crack Multiple	677	S 3
206.1	TFC	Tap Factory Capped	757	NA
208.6	TFD	Tap Factory Defective	776	M 2
210.4	TBD	Tap Break-in Defective	794	M 3
//210.4	ТВ	Tap Break-in	806	NA
212.2	ТВ	Tap Break-in	823	NA
221.4	MWL	Water Level	853	NA
243.0	MWL	Water Level	908	NA
_/ /243.0	RFJ	Roots Fine Joint	919	M :
245.4	MCU	Camera Underwater	935	M
250.0	MSA	Abandoned Survey	956	NA
//250.0	CM(F03)	Crack Multiple	967	S 3
- /// 250.0	DSZ(F02)	Deposits Settled Other	978	M 2



Code: AMH
Description: Manhole

Within 8" of Joint: NO

Remarks: M-804-013



Code: MWL

Description: Water Level

Distance (ft): .0
Structural Grade: 0
O&M Grade: 0

Clock Start/From:

Clock To: 1st Value: 2nd Value:

Value Percent: 5.000

Continuous Index:

Within 8" of Joint:

Remarks:

NO



Code: DSZ

Description: Deposits Settled Other

Distance (ft): 7.9
Structural Grade: 0
O&M Grade: 2
Clock Start/From: 6

Clock To: 1st Value: 2nd Value:

Value Percent: 5.000
Continuous Index: S01
Within 8" of Joint: NO

Remarks: sediments/debris



Code: MWL

Description: Water Level

Distance (ft): 16.6
Structural Grade: 0

O&M Grade: 0

Clock Start/From:

Clock To: 1st Value: 2nd Value:


Value Percent: 25.000

Continuous Index:

Within 8" of Joint:

Remarks:

NO



Code: MCU

Description: Camera Underwater

Distance (ft): 48.1
Structural Grade: 0

O&M Grade: 4

Clock Start/From:

Clock To: 1st Value: 2nd Value: Value Percent: Continuous Index:

Within 8" of Joint: NO

Remarks: partially



Code: DSZ

Description: Deposits Settled Other

Distance (ft): 53.6
Structural Grade: 0

O&M Grade: 2

Clock Start/From: 6

Clock To: 1st Value: 2nd Value:

Value Percent: 5.000
Continuous Index: F01
Within 8" of Joint: NO

Remarks: sediments/debris



Code: MWL

Description: Water Level

Distance (ft): 53.6
Structural Grade: 0

O&M Grade: 0

Clock Start/From:

Clock To: 1st Value: 2nd Value:

Value Percent: 5.000

NO

Continuous Index:

Within 8" of Joint:



Code: TFC

Description: **Tap Factory Capped**

Distance (ft): 58.4 Structural Grade: 0 0 O&M Grade: Clock Start/From: 10

Clock To:

1st Value: 4.000

2nd Value: Value Percent: Continuous Index:

Within 8" of Joint:

Remarks:

YES



TFC Code:

Description: **Tap Factory Capped**

Distance (ft): 62.1 Structural Grade: 0 O&M Grade: 0 Clock Start/From: 2

Clock To:

1st Value: 4.000

2nd Value: Value Percent: Continuous Index:

Within 8" of Joint: YES



Code: TBI

Description: Tap Break-in Intruding

Distance (ft): 71.2
Structural Grade: 0
O&M Grade: 2
Clock Start/From: 10

Clock To:

 1st Value:
 4.000

 2nd Value:
 1.000

Value Percent: Continuous Index: Within 8" of Joint:

Remarks:



Code: TB

Description: Tap Break-in

Distance (ft): 75.6
Structural Grade: 0

O&M Grade: 0

Clock Start/From: 12

Clock To:

1st Value: **4.000**

2nd Value: Value Percent: Continuous Index: Within 8" of Joint:



Code: DAGS

Description: Deposits Attached Grease

Distance (ft): 75.6
Structural Grade: 0

O&M Grade: 2

Clock Start/From: 2

Clock To: 5

1st Value:

2nd Value:

Value Percent: 5.000

Continuous Index:

Within 8" of Joint:

Remarks:

NO



Code: MGO

Description: General Observation

Distance (ft): 81.7
Structural Grade: 0
O&M Grade: 0
Clock Start/From:

Clock To:
1st Value:
2nd Value:
Value Percent:
Continuous Index:

Within 8" of Joint: NO

Remarks: chip at joint



Code: MGO

Description: General Observation

Distance (ft): 89.7
Structural Grade: 0

O&M Grade: 0

Clock Start/From:

Clock To: 1st Value: 2nd Value: Value Percent: Continuous Index:

Within 8" of Joint: NO

Remarks: chip at joint



Code: **TFC**

Description: Tap Factory Capped

Distance (ft): 105.0
Structural Grade: 0
O&M Grade: 0
Clock Start/From: 10

Clock To:

1st Value: **4.000**

2nd Value: Value Percent: Continuous Index:

Within 8" of Joint: YES



Code: **TF**

Description: Tap Factory

Distance (ft): 108.0
Structural Grade: 0
O&M Grade: 0
Clock Start/From: 2

Clock To:

1st Value: **4.000**

2nd Value: Value Percent: Continuous Index:

Within 8" of Joint:

Remarks:

YES



Code: CL

Description: Crack Longitudinal

Distance (ft): 117.3

Structural Grade: 2

O&M Grade: 0

Clock Start/From: 4

Clock To:


1st Value:

2nd Value:

Continuous Index: Within 8" of Joint:

Value Percent:

hin 8" of Joint: YES



Code: DSZ

Description: Deposits Settled Other

Distance (ft): 117.3
Structural Grade: 0
O&M Grade: 3
Clock Start/From: 6

Clock To: 1st Value: 2nd Value:

Value Percent: 15.000

Continuous Index:

Within 8" of Joint: NO

Remarks: debris/sediments



Code: TB

Description: Tap Break-in

Distance (ft): 125.1
Structural Grade: 0
O&M Grade: 0
Clock Start/From: 10

Clock To:

1st Value: **4.000**

2nd Value: Value Percent: Continuous Index:

Within 8" of Joint: YES



Code: TB

Description: Tap Break-in

Distance (ft): 130.6
Structural Grade: 0
O&M Grade: 0
Clock Start/From: 12

Clock To:

1st Value: **4.000**

2nd Value: Value Percent: Continuous Index: Within 8" of Joint:

Remarks:



Code: LD

Description: Alignment Down

Distance (ft): 135.2
Structural Grade: 0
O&M Grade: 1


Clock Start/From:

Clock To: 1st Value: 2nd Value:

Value Percent: 5.000

Continuous Index:

Within 8" of Joint: NO



Code: DSZ

Description: Deposits Settled Other

Distance (ft): 135.2
Structural Grade: 0
O&M Grade: 2
Clock Start/From: 6

Clock To: 1st Value: 2nd Value:

Value Percent: 5.000
Continuous Index: S02
Within 8" of Joint: NO
Remarks: debris



Code: TFC

Description: Tap Factory Capped

Distance (ft): 159.9
Structural Grade: 0
O&M Grade: 0
Clock Start/From: 10

Clock To:

1st Value: **4.000**

2nd Value: Value Percent: Continuous Index:

Within 8" of Joint: YES



Code: RPP

Description: Repair Patch

Distance (ft): 159.9
Structural Grade: 0
O&M Grade: 0
Clock Start/From: 12

Clock To:
1st Value:
2nd Value:
Value Percent:
Continuous Index:

Within 8" of Joint: NO

Remarks: break patched/former accesspoint?



Code: CM

Description: Crack Multiple

Distance (ft): 160.7
Structural Grade: 3
O&M Grade: 0
Clock Start/From: 7
Clock To: 12
1st Value:
2nd Value:
Value Percent:

Within 8" of Joint: YES

Continuous Index:



Code: TFC

Description: Tap Factory Capped

Distance (ft): 163.3
Structural Grade: 0
O&M Grade: 0
Clock Start/From: 2

Clock To:

1st Value: **4.000**

2nd Value: Value Percent: Continuous Index:

Within 8" of Joint:

Remarks:

YES



Code: CM

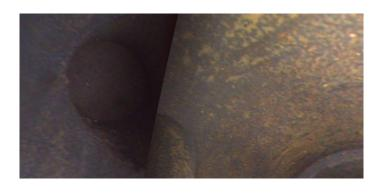
Description: Crack Multiple

Distance (ft): 172.5
Structural Grade: 3
O&M Grade: 0
Clock Start/From: 9
Clock To: 4
1st Value:
2nd Value:

Continuous Index: **S03** Within 8" of Joint: **YES**

Value Percent:

Remarks: wandering



Code: TFC

Description: **Tap Factory Capped**

Distance (ft): 206.1 Structural Grade: 0 O&M Grade: 0 Clock Start/From: 10

Clock To:

1st Value: 4.000

2nd Value: Value Percent: Continuous Index:

Within 8" of Joint:

YES

Remarks:



TFD Code:

Description: **Tap Factory Defective**

Distance (ft): 208.6 Structural Grade: 0 O&M Grade: 2 Clock Start/From: 2

Clock To:

1st Value: 4.000

2nd Value: Value Percent: Continuous Index:

Within 8" of Joint: YES

Remarks: partially blocked



Code: TBD

Description: Tap Break-in Defective

Distance (ft): 210.4
Structural Grade: 0
O&M Grade: 3
Clock Start/From: 1

Clock To:

1st Value: **4.000**

2nd Value: Value Percent: Continuous Index: Within 8" of Joint:

Remarks: tap broken



Code: TB

Description: Tap Break-in

Distance (ft): 210.4
Structural Grade: 0

O&M Grade: 0


Clock Start/From: 2

Clock To:

1st Value: **4.000**

2nd Value: Value Percent: Continuous Index:

Within 8" of Joint: YES



Code: TB

Description: Tap Break-in

Distance (ft): 212.2
Structural Grade: 0
O&M Grade: 0
Clock Start/From: 11

Clock To:

1st Value: **4.000**

2nd Value: Value Percent: Continuous Index: Within 8" of Joint:

Remarks:



Code: MWL

Description: Water Level

Distance (ft): 221.4
Structural Grade: 0

O&M Grade: 0

Clock Start/From:

Clock To: 1st Value: 2nd Value:

Value Percent: 25.000

Continuous Index:

Within 8" of Joint: NO



Code: MWL

Description: Water Level

Distance (ft): 243.0 Structural Grade: 0

O&M Grade: 0

Clock Start/From:

Clock To: 1st Value: 2nd Value:

Value Percent: 50.000

Continuous Index:

Within 8" of Joint:

Remarks:

NO



Code: RFJ

Description: Roots Fine Joint

Distance (ft): 243.0
Structural Grade: 0
O&M Grade: 1
Clock Start/From: 9
Clock To: 3
1st Value:
2nd Value:
Value Percent:
Continuous Index:

Within 8" of Joint: YES



Code: MCU

Description: Camera Underwater

Distance (ft): 245.4
Structural Grade: 0
O&M Grade: 4

Clock To: 1st Value: 2nd Value: Value Percent: Continuous Index:

Clock Start/From:

Within 8" of Joint:

Remarks: lense covered

NO



Code: MSA

Description: Abandoned Survey

Distance (ft): 250.0
Structural Grade: 0
O&M Grade: 0

Clock Start/From:

Clock To:
1st Value:
2nd Value:
Value Percent:
Continuous Index:

Within 8" of Joint: NO

Remarks: no blockage



Code: CM

Description: Crack Multiple

Distance (ft): 250.0
Structural Grade: 3
O&M Grade: 0
Clock Start/From: 9
Clock To: 4

1st Value: 2nd Value: Value Percent:

Continuous Index: F03
Within 8" of Joint: YES

Remarks: wandering



Code: DSZ

Description: Deposits Settled Other

Distance (ft): 250.0
Structural Grade: 0
O&M Grade: 2
Clock Start/From: 6

Clock To:
1st Value:
2nd Value:
Value Percent:

Value Percent: 5.000
Continuous Index: F02
Within 8" of Joint: NO
Remarks: debris