## **Profile/Photo Observation Report**



Date: 04/10/2018 Weather: **PACP 6.0** Coding: Pipe Length (ft): 383.4 Owner: NA Pre Clean: **Not Known** P.O.#: PSR: P-807-001-002 Surveyor: **Mark Ruby** 

Customer: Clean Date: 01/01/1900 Shape: C

Street: Capitol Flow Control: Not Controlled

City: Hobart, IN Year Renewed: Location: Light Highway Tape/Media #:

Purpose: Maintenance Related Dia/Height: 10"
Use: Sanitary Material: PVC

Drain Area: NA Lining: Cured in Place

Category: NA
Comment: flow incorrect.

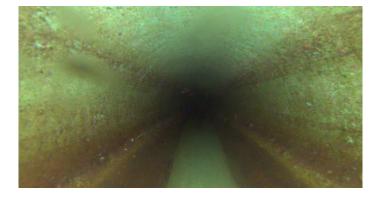
Location Details: Direction of Survey: **Downstream** 

US MH: M-807-002 DS MH: M-807-001 Total Length Surveyed (ft): 378.1

0000 0.00 0.00 O&M Index: O&M Quick: O&M Rating: 0.00 0000 0.00 Structural Quick: Structural Rating: Structural Index: 0.00 0000 0.00 Overall Index: Overall Quick: Overall Rating:

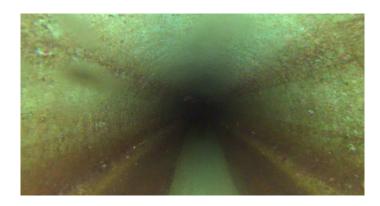
.0 AMH Manhole .0 MWL Water Level 7.1 TF Tap Factory 45.0 TF Tap Factory 101.4 TFA Tap Factory 209.1 TS Tap Saddle 285.6 TF Tap Factory 334.5 TFA Tap Factory Tap Factory 374.9 TF Tap Factory 378.1 AMH Manhole	10 NA 21 NA 47 NA 135 NA 260 NA 362 NA 499 NA 664 NA 773 NA 798 NA 878 NA 896 NA
.0 AMH Manhole .0 MWL Water Level 7.1 TF Tap Factory 45.0 TF Tap Factory 101.4 TFA Tap Factory Active 146.8 TF Tap Factory 209.1 TS Tap Saddle 285.6 TF Tap Factory 334.5 TFA Tap Factory Tap Factory 374.9 TF Tap Factory Tap Factory	21 NA 47 NA 135 NA 260 NA 362 NA 499 NA 664 NA 773 NA 798 NA 878 NA
7.1 TF Tap Factory  45.0 TF Tap Factory  101.4 TFA Tap Factory Active  146.8 TF Tap Factory  209.1 TS Tap Saddle  285.6 TF Tap Factory  334.5 TFA Tap Factory  Tap Factory  Tap Factory  Tap Factory  Tap Factory  Tap Factory  Tap Factory	47 NA 135 NA 260 NA 362 NA 499 NA 664 NA 773 NA 798 NA 878 NA
45.0 TF Tap Factory  101.4 TFA Tap Factory Active  146.8 TF Tap Factory  209.1 TS Tap Saddle  285.6 TF Tap Factory  334.5 TFA Tap Factory Active  340.9 TF Tap Factory  374.9 TF Tap Factory	135 NA 260 NA 362 NA 499 NA 664 NA 773 NA 798 NA 878 NA
101.4 TFA Tap Factory Active  146.8 TF Tap Factory  209.1 TS Tap Saddle  285.6 TF Tap Factory  334.5 TFA Tap Factory Active  340.9 TF Tap Factory  374.9 TF Tap Factory	260 NA 362 NA 499 NA 664 NA 773 NA 798 NA 878 NA
146.8 TF Tap Factory  209.1 TS Tap Saddle  285.6 TF Tap Factory  334.5 TFA Tap Factory Active  340.9 TF Tap Factory  374.9 TF Tap Factory	362 NA 499 NA 664 NA 773 NA 798 NA 878 NA
209.1 TS Tap Saddle  285.6 TF Tap Factory  334.5 TFA Tap Factory Active  340.9 TF Tap Factory  374.9 TF Tap Factory	499 NA 664 NA 773 NA 798 NA 878 NA
285.6 TF Tap Factory  334.5 TFA Tap Factory Active  340.9 TF Tap Factory  374.9 TF Tap Factory	664 NA 773 NA 798 NA 878 NA
334.5 TFA Tap Factory Active 340.9 TF Tap Factory 374.9 TF Tap Factory	773 NA 798 NA 878 NA
340.9 TF Tap Factory 374.9 TF Tap Factory	798 NA 878 NA
374.9 TF Tap Factory	878 NA
1 1 1 1	
378.1 AMH Manhole	896 NA

Code:



Description:	Manhole
Distance (ft): Structural Grade:	.0 0
O&M Grade: Clock Start/From:	0
Clock To:  1st Value:	
2nd Value: Value Percent:	
Continuous Index: Within 8" of Joint:	NO
Remarks:	M-807-002

 $\mathsf{AMH}$ 



Code: MWL Description: **Water Level** 

Distance (ft): .0 Structural Grade: 0 O&M Grade: 0

Clock Start/From:

Clock To: 1st Value: 2nd Value:

Value Percent:

Continuous Index:

Within 8" of Joint:

Remarks:

10.000

NO

Code: TF Description: **Tap Factory** 

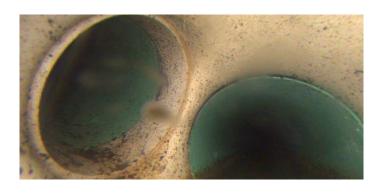


Distance (ft): 7.1 Structural Grade: 0 O&M Grade: 0 Clock Start/From: 2

Clock To:

1st Value: 4.000

2nd Value: Value Percent: Continuous Index: Within 8" of Joint:



Code: **TF** 

Description: Tap Factory

Distance (ft): 45.0
Structural Grade: 0
O&M Grade: 0
Clock Start/From: 10

Clock To:

1st Value:


2nd Value: Value Percent: Continuous Index: Within 8" of Joint:

Remarks:



Description: Tap Factory Active

4.000



Distance (ft): 101.4
Structural Grade: 0


O&M Grade: 0

Clock Start/From: 3

Clock To:

1st Value: **4.000** 

2nd Value: Value Percent: Continuous Index: Within 8" of Joint:



Code: TF

Description: **Tap Factory** 

146.8 Distance (ft): Structural Grade: 0 O&M Grade: 0 Clock Start/From: 10

Clock To:

1st Value: 4.000

2nd Value: Value Percent: Continuous Index: Within 8" of Joint:

Remarks:



Code: TS


Description: **Tap Saddle** 

Distance (ft): 209.1 Structural Grade: 0 O&M Grade: 0 Clock Start/From: 10

Clock To:

4.000 1st Value:

2nd Value: Value Percent: Continuous Index: Within 8" of Joint:



Code: **TF** 

Description: Tap Factory

Distance (ft): 285.6
Structural Grade: 0
O&M Grade: 0
Clock Start/From: 9

Clock To:

1st Value: **4.000** 

2nd Value: Value Percent: Continuous Index: Within 8" of Joint:

Remarks:



Code: TFA

Description: Tap Factory Active


Distance (ft): 334.5
Structural Grade: 0
O&M Grade: 0
Clock Start/From: 3

Clock To:

1st Value: **4.000** 

2nd Value: Value Percent: Continuous Index: Within 8" of Joint:

.....



Code: **TF** 

Description: Tap Factory

Distance (ft): 340.9
Structural Grade: 0
O&M Grade: 0
Clock Start/From: 3

Clock To:

1st Value: **4.000** 

2nd Value: Value Percent: Continuous Index: Within 8" of Joint:

Remarks:



Code: **TF** 

Description: Tap Factory

Distance (ft): 374.9
Structural Grade: 0
O&M Grade: 0
Clock Start/From: 7

Clock To:

1st Value: **4.000** 

2nd Value: Value Percent: Continuous Index: Within 8" of Joint:



Code: AMH
Description: Manhole

Distance (ft): 378.1
Structural Grade: 0
O&M Grade: 0

Clock Start/From: Clock To: 1st Value: 2nd Value: Value Percent: Continuous Index:

Within 8" of Joint: NO

Remarks: M-807-001